

Doña Ana Mutual Domestic Water Consumers Association Mailing Address: P.O. Box 866 • Doña Ana, NM • 88032 Physical Address: 5535 Ledesma Dr. • Las Cruces, NM 88007 (575) 526-3491 Office • (575) 526-9306 Fax

Agenda

The following are the items for consideration at the Regular Board Meeting of the Doña Ana Mutual Domestic Water Consumers Association Board of Directors on December 16, 2021, convening at 9:00am at via Zoom or telephonically:

Telephonically: (346) 248-7799 Meeting ID: 839 5064 2964 Passcode: 373664

Call to Order & Roll Call

Approval of Agenda

Minutes

1. Minutes of November 18, 2021 Regular Meeting

Customer Issues and Public Input

2. Jim Hayhoe – Data Log

Public Input will be limited to 3 minutes per person

Board President Report

Staff Reports

Unfinished Business

- 3. Approval of November 2021 New Member/New Meters
- 4. Approval of Annual Membership Meeting Agenda
- 5. Approval of Board Packages for the website

Board Open Discussion

Adjournment

A copy of this agenda may be requested by phone by calling (575) 526-3491 or in person at 5535 Ledesma Drive, Las Cruces, NM 88007. If you are an individual with a disability who needs a reader, amplifier, qualified sign language interpreter, if summary or other type of accessible format is needed, or any other form of auxiliary aid or service to attend or participate in the hearing or meeting, please contact Margo Lopez at (575) 526-3491 on the Tuesday prior to the meeting or as soon as possible.

Doña Ana Mutual Domestic Water Consumers Association is An Equal Employment Opportunity Agency.



Doña Ana Mutual Domestic Water Consumers Association Mailing Address: P.O. Box 866 • Doña Ana, NM • 88032 Physical Address: 5535 Ledesma Dr • Las Cruces, NM 88007 (575) 526-3491 Office • (575) 526-9306 Fax

The following are the minutes of the Regular Meeting of the Doña Ana Mutual Domestic Water Consumers Association Board of Directors, November 18, 2021 convened at 9:00 a.m. via Zoom.

Call to Order & Roll Call

President Melton called the meeting to order at 9:00 a.m. and called roll:

Vice President – Jamie Stull, Excused Absence

Secretary/Treasurer – Kurt Anderson, Present

Board Member – Paul Maxwell, Present

A Quorum was declared

Others in Attendance:

Legal Counsel- Josh Smith

Executive Director- Jennifer Horton

Office Manager- Margo Lopez

Member- Jim Hayhoe

Approval of Agenda

Dr. Maxwell moved to approve the agenda as presented; the motion was seconded by Dr. Anderson. There was no further discussion, and the motion passed unanimously by roll call vote 3-0.

Minutes

Dr. Maxwell moved to approve the Regular Board Meeting Minutes of October 21, 2021 as presented; Dr. Anderson seconded. A minor editorial change was suggested. Dr. Maxwell moved to approve the minutes as amended, Dr. Anderson seconded, there was no further discussion, and the motion passed unanimously by roll call vote 3-0.

Customer Issues and Public Input

None

Board President Report

President Melton stated things have been running relatively smoothly within the Association. He also shared the continual issue with the force main on El Camino Real. He reported there were 2 wastewater main breaks that have occurred in the last 4 weeks. Ms. Horton stated the money to replace it has been secured, however, will not bid until February/March.

Staff Reports

Ms. Horton stated she attended the NM Rural Water Conference and apologized for not having the financials available. She further stated the financials would be provided at the next board meeting to reflect both October and November.

Ms. Horton had no COVID related issues to report as there are no staff members quarantined for any COVID related reasons.

Ms. Horton provided project updates and reported on Southeast Collection System Phase 3. She stated it is currently waiting on materials to arrive as that will complete the project. She expects to have a final payment ready to issue by the 2nd week of December, assuming the necessary materials arrive timely.

Ms. Horton stated the Water and Wastewater Standards are extremely close to being completed and expect to see a draft by the end of this month. This project is to ensure all future developments and projects meet our standards and our expectations are clearly defined for developments.

Ms. Horton reported on the Dona Ana Village Lift Station and Force Main. She stated the project is complete in the design phase and are waiting on final approval from New Mexico Environment Department Constructions Programs Bureau (NMED CPB) to meet all items for the Readiness to Proceed.

Ms. Horton stated the Southeast Collection System Final Phase has reached 95% completion and are currently addressing all comments. She further stated the title binder has been ordered and is expected to be completed next week.

Ms. Horton reported the Parking Lot Improvements final design is complete and currently waiting on permits as they have been submitted and paid for. She further stated the CID permit has been received and continue to wait on Dona Ana County to issue the driveway permit.

Ms. Horton stated West Mesa PER is currently in process and the final PER is expected to be completed by mid- December.

Ms. Horton shared the Dona Ana Water Tank Rehabilitation has been granted final approval and the funding is expected to close on December 30th. The project is expected to begin advertising in mid-December with bid opening in mid-January.

Ms. Horton reported Bohannan Huston has begun the preliminary work on the Picacho Hills Sewer Main Protection study.

Ms. Horton stated the Letter of Conditions (LOC) from USDA RD was received and have completed 75% of the items in the LOC. She further stated the requirements to request closing instructions have not yet been met but are very close.

Ms. Horton reported the Water Trust Board 5415 is scheduled to close December 30, 2021.

Ms. Horton stated she received the notice of award along with the Readiness to Proceed List and have submitted everything with the exception of the approval from the Constructions Program Bureau. She reported she has requested an extension through the end of the month to complete the Readiness to Proceed. Once completed it will meet the requirements for the final Readiness to Proceed.

Ms. Horton stated she has submitted 2 applications to New Mexico Finance Authority Planning Grant to begin creating an Asset Management Plan as well as a Water Master Plan. She further stated she will continue to hold off until additional funds can be secured for the 2 planning documents.

Ms. Horton reported on subdivisions. She recapped on Legends West Phase 3B as it is currently under construction with 74 lots and should be completed soon.

Ms. Horton reported Vista Rancho's first set of plans have been reviewed and have provided comments back to the developer to be addressed. She further reported she received the addressed comments yesterday and will forward those to Bohannan Houston to review of the revisions. She stated she expects approximately 30 to 45 days to complete the review.

Ms. Horton shared the Flemish Subdivision will contain 87 lots in Picacho Hills. She reported sending comments back on the utility plans and are currently waiting for the comments to be addressed and the utility plans to be resubmitted.

Ms. Horton wrapped up subdivisions with Westland Subdivision stating they request to subdivide 14 acres into 2 small parcels and 1 large parcel. The developer is currently working on securing water rights and finalizing utility plans for review.

Ms. Horton reported there were no operator certifications obtained this month.

Ms. Horton provided the Water Rights table as of October 31, 2021 and reported no changes from last month.

Ms. Horton advised homes in the Southeast Collection System area have been identified and provided information on the upcoming project. She further stated 445 qualified applications have been collected and will continue to collect applications for those who would like to connect to the project.

Ms. Horton reviewed the project budget and stated there were no changes to the report.

Ms. Horton shared the Customer Service Report for the month of October. She reported 7,576 penalties and 111 accounts were disconnected out of 6,220 connections. She reviewed the Billing Summary Report. She covered the number of bills sent, the water and sewer that was billed, the number of connections and total members. Ms. Horton also reviewed the Service Orders by Area report to include the number of calls and the type of service.

Ms. Horton discussed the Pumping Data. She reported 43 million gallons was pumped for the month of October in Dona Ana, 3.9 million gallons for Ft. Selden and 12.4 million gallons in Picacho Hills.

Ms. Horton reported on the Pump vs Sold report. She reported 63 million gallons pumped and 55 million gallons sold with a net loss of 13%. Ms. Horton also stated she did not receive a report from Operations with regards to flushing and breaks to report on the water loss. Ms. Horton further discussed the plans to rectify the unaccounted water loss.

Ms. Horton reported on the Well Data Update. She reported Well 15 is reported not having a communication issue with SCADA. The issue is with a hydraulic valve, as it does not open. She further stated the well driller and a rep from the valve company will meet to resolve this issue the week after Thanksgiving. Ms. Horton stated Well 7 has not yet been approved for blending by the Environment Department and expects with this next round of comments they should see an approval soon. Ms. Horton shared Well 11 should be ready to go as it was a chlorination issue, however, is waiting on more information.

Mr. Smith provided a legal update. He stated there were 2 appeals with no responses and he will continue to wait on those. He commented on Combine and Commingle, stating a motion to dismiss and remand was submitted to the local office with approved set of conditions. He further stated it should be finalized before the end of the year. Mr. Smith stated the Picacho Hills permit protest has stalled. He continued to state he has been in the process to try and dismiss this for some time. He is hopeful it will be dismissed in the near future. Mr. Smith discussed the filed application for 1400-acre water rights from the Seirra County (Santa Teresa to Hillsboro) area for mining purposes. As our water rights in the lower Rio Grande may be affected. To wrap up the legal update Mr. Smith stated several easements for condemnation have made its way to his office and only 1 has refused to talk with him, whereas everyone else has agreed to sign or already signed to execute the easements.

President Melton inquired about redistricting. Ms. Horton stated the draft maps will be available after Thanksgiving to review the final counts. She further stated they may not be ready for final approval until the December or January meeting. It was clarified the maps would not be ready in time for this upcoming election.

New Business

None

Unfinished Business

Dr. Anderson moved the Approval of October 2021 New Members & New Meters; the motion was seconded by Dr. Maxwell. The Chair called for discussion of the motion. There was no discussion as Ms. Horton pointed out the new report reflects all the counts. There was no further discussion. A roll call vote was taken, motion passed unanimously 3-0.

Dr. Maxwell moved the Approval of Resolution 2021- 17 Grant/Loan Agreement for WPF- 5415; the motion was seconded by Dr. Anderson. The Chair called for discussion of the motion. Discussion was initiated by Ms. Horton. Ms. Horton stated the resolution is for the North and South Water Tank Rehab project for \$2.5 million; (\$1.5 million grant and \$1 million loan). She further stated it was a 20 year loan with zero interest. There was no further discussion and a roll call vote was taken, motion passed unanimously 3-0.

Dr. Maxwell moved the Approval of Contract for Task Order #7- North and South Water Storage Tank Rehabilitaion; the motion was seconded by Dr. Anderson. The Chair called for discussion of the motion. Discussion was initiated by Ms. Horton. Ms. Horton stated the contract is with Bohannan Houston to bid and administer construction observation for the construction of the water tank project; for the funding that was approved. Ms. Horton further stated the contract amount is \$133,300 and of that \$69,800 is for the NACE inspection services. There was no further discussion and a roll call vote was taken, motion passed unanimously 3-0.

Dr. Anderson moved the Approval of Contract with Law Office of Joshua L. Smith, LLC; the motion was seconded by Dr. Maxwell. The Chair called for discussion of the motion. Discussion was initiated by Ms. Horton. Ms. Horton stated this is for the same services previously approved, however, Mr. Smith has opened his own practice with a new name which requires a new legal agreement with the current entity. She further stated it was not only for our record but for funding agencies as they require copies of that as well. There was no further discussion and a roll call vote was taken, motion passed unanimously 3-0.

Board Open Discussion

Dr. Anderson inquired about a fire hydrant in his neighborhood that has not been put

into service. Ms. Horton stated the valve is broken and needs to be replaced. Dr.

Anderson also mentioned a cone sitting on a valve cover on the corner of Amapola /

Amarillo del Sol. Ms. Horton stated she would have operations look into it and provide

an update.

Dr. Anderson expressed his concern for District 3 vacancy and Dr. Maxwell concurred

with Dr. Anderson.

Dr. Maxwell requested a copy of the members list for District 3. Ms. Horton stated

she is working on getting him the report.

Dr. Maxwell inquired about the board package not being available on the website.

President Melton stated the information is available to the public under Inspection of

Public Records. After further discussion ensued it was recommended it be placed on

the next agenda to be voted on.

Adjournment

Dr. Maxwell motioned to adjourn at 10:12 a.m., with a second from Dr. Anderson.

The motion passed unanimously 3-0.

Kurt Anderson

Secretary/ Treasurer

Date




Request to Address the Board of Directors

additional handouts shall be given during the presentation.

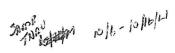
Date: 12/6/2021

Account Number: 08-06440-01	Phone Number: 575 649-8818
Name: James Hayhoe	
Service Address: 10040 San Marcos C	t
I, James Hayhoe , request to I Meeting*. I would like to address the Board of Directors on	he heard at the next regular monthly Board of Directors
Meeting*. I would like to address the Board of Directors on	the following concerns:
* Present Water Consumption	history from 2012
* Discuss Water Conservation	Results
* I have an elusive leak that I have	e been chasing for 3 Months
* I request a delay in the curre	nt rate increase calculation
I understand that this office will contact me, by phone or em	
*Please indicate all that apply below to address your concer	ns:
Time Requested 10 minutes	Handouts
*The request form must be received by the Executive Direction has been been been been been been been bee	ctor no later than the close of business one week prior to
the board meeting. If you plan to use a handout you must	provide the handouts along with the request form. No

Conservation methods saved 1,566,887 (Gal) Annual Consumption History (Gal) 10040 San Marcos Ct



	Interval End Time	Interval Reading	Interval Consumption	Reverse Flow	Look
	10/03/2021 16:12	1139383.0	0.0	Ineverse Flow	Leak
	10/03/2021 17:12	1139383.0	0.0		
,	10/03/2021 18:12	1139501.2	118.2		
*	10/03/2021 19:12	1139710.0	208.8		
	10/03/2021 20:12	1139710.0	0.0	1	
	10/03/2021 21:12	1139710.0	0.0	f I	
	10/03/2021 22:12	1139710.0	0.0		
	10/03/2021 23:12	1139710.0	0.0		
-	10/04/2021 00:12	1139710.0	0.0		
	10/04/2021 01:12	1139710.0	0.0		
	10/04/2021 02:12	1139710.0	0.0		
	10/04/2021 03:12	1139710.0	0.0		1
	10/04/2021 04:12	1139710.0	0.0		
	10/04/2021 05:12	1139710.0	0.0		
	10/04/2021 06:12	1139710.0	0.0		
×	10/04/2021 07:12	1139848.4	138.4		
	10/04/2021 08:12	1139848.4	0.0		
	10/04/2021 09:12	1139848.4	0.0		
	10/04/2021 10:12	1139848.4	0.0		1
	10/04/2021 11:12	1139848.4	0.0		
	10/04/2021 12:12	1139848.4	0.0		
	10/04/2021 13:12	1139848.4	0.0		
	10/04/2021 14:12	1139848.4	0.0		
	10/04/2021 15:12	1139848.4	0.0		
	10/04/2021 16:12	1139848.4	0.0		
	10/04/2021 17:12	1139848.4	0.0		
9	10/04/2021 18:12	1139966.7	118.3		
9	10/04/2021 19:12	1140175.5	208.8		
	10/04/2021 20:12	1140175.5	0.0		
	10/04/2021 21:12	1140175.5	0.0		
	10/04/2021 22:12	1140175.5	0.0		
	10/04/2021 23:12	1140175.5	0.0		
_	10/05/2021 00:12	1140175.5	0.0		
	10/05/2021 01:12	1140175.5	0.0		
	10/05/2021 02:12	1140175.5	0.0		
	10/05/2021 03:12	1140175.5	0.0		
1	10/05/2021 04:12		0.0		
	10/05/2021 05:12	1140175.5	0.0		
	10/05/2021 06:12		0.0		
^	10/05/2021 07:12	1140314.1	138.6		
	10/05/2021 08:12		0.0		
	10/05/2021 09:12		0.0		
Ī	10/05/2021 10:12		0.0	,	
	10/05/2021 11:12		0.0		
i	10/05/2021 12:12 10/05/2021 13:12		0.0		
1			0.0		
1	10/05/2021 14:12		0.0		
Ì	10/05/2021 15:12 10/05/2021 16:12		0.0		
i	10/05/2021 17:12		0.0		
> 1	10/05/2021 18:12		0.0		
1	10/05/2021 19:12		0.0		
ì	10/05/2021 20:12		0.0		
	10/05/2021 21:12		0.0		
	10/05/2021 22:12		0.0		
ì			0.0		
Ì	10/06/2021 00:12		0.0		
İ	10/06/2021 01:12		0.0		
Ì	10/06/2021 02:12		0.0		
Į	10/00/2021 02.12	1140314.1	0.0		~



Interval End Time	Interval Reading	Interval Consumption	Reverse Flow	Leak
10/01/2021 05:12	1138308.9	0.0		
10/01/2021 06:12	1138308.9	0.0		
10/01/2021 07:12	1138447.8	138.9		
10/01/2021 08:12	1138447.8	0.0		
10/01/2021 09:12	1138447.8	0.0		
10/01/2021 10:12	1138447.8	0.0		
10/01/2021 11:12	1138447.8	0.0		
10/01/2021 12:12	1138447.8	0.0		
10/01/2021 13:12	1138447.8	0.0		
10/01/2021 14:12	1138447.8	0.0		
10/01/2021 15:12	1138447.8*	0.0°		
10/01/2021 16:12	1138447.8	0.0*		
10/01/2021 17:12	1138447.8	0.0		
10/01/2021 18:12	1138565.8	118.0		
10/01/2021 19:12	1138776.1	the contract of the contract o	este un de la companya della companya de la companya de la companya della company	
10/01/2021 20:12	1138776.1	210.3		
10/01/2021 21:12	1138776.1	0.0		
10/01/2021 22:12		0.0		
	1138776.1	0.0		
10/01/2021 23:12 10/02/2021 00:12	1138776.1	0.0		
	1138776.1	0.0		
10/02/2021 01:12	1138776.1	0.0		
10/02/2021 02:12	1138776.1	0.0		
10/02/2021 03:12	1138776.1	0.0		
10/02/2021 04:12	1138776.1	0.0		
10/02/2021 05:12	1138776.1	0.0		
10/02/2021 06:12	1138776.1	0.0		
10/02/2021 07:12	1138914.9	138.8		
10/02/2021 08:12	1138914.9	0.0		
10/02/2021 09:12	1138914.9	0.0		
10/02/2021 10:12	1138914.9	0.0		
10/02/2021 11:12	1138914.9	0.0		
10/02/2021 12:12	1138914.9	0.0		
10/02/2021 13:12	1138914.9	0.0		
10/02/2021 14:12	1138914.9	0.0		
10/02/2021 15:12	1138914.9	0.0		
10/02/2021 16:12	1138914.9	0.0		
10/02/2021 17:12	1138914.9	0.0		
10/02/2021 18:12	1139033.2	118.3		
10/02/2021 19:12	1139244.3	211.1		
10/02/2021 20:12	1139244.3	0.0		
10/02/2021 21:12	1139244.3	0.0		
10/02/2021 22:12	1139244.3	0.0		
10/02/2021 23:12	1139244.3	0.0		
10/03/2021 00:12	1139244.3			
10/03/2021 01:12		0.0		
10/03/2021 01:12	1139244.3	0.0		
10/03/2021 02:12	1139244.3	0.0		
10/03/2021 03:12	1139244.3	0.0		
	1139244.3	0.0		
10/03/2021 05:12	1139244.3	0.0		
10/03/2021 06:12	1139244.3	0.0		
10/03/2021 07:12	1139383.0	138.7		
10/03/2021 08:12	1139383.0	0.0		Confermed the west approximation account 1 2 100
10/03/2021 09:12	1139383.0	0.0		
10/03/2021 10:12	1139383.0	0.0		
10/03/2021 11:12	1139383.0	0.0		
10/03/2021 12:12	1139383.0	0.0		
10/03/2021 13:12	1139383.0	0.0		
10/03/2021 14:12	1139383.0	0.0		
10/03/2021 15:12	1139383.0	0.0		

9/1. 9/10 9/16 - 9/21 9/12 9/21

	Interval End Time	Interval Reading	Interval Consumption	Reverse Flow	Leak
	09/28/2021 18:12	1137342.7	4.4		
	09/28/2021 19:12	1137350.5	7.8		
	09/28/2021 20:12	11137356.0	5.5	<u> </u>	
	09/28/2021 21:12	1137356.0	0.0		
	09/28/2021 22:12	1137356.0	0.0		
	09/28/2021 23:12	1137356.0	0.0		
	09/29/2021 00:12	1137356.0	0.0		
	09/29/2021 01:12	1137356.0	0.0		
	09/29/2021 02:12	1137356.0	0.0		
	09/29/2021 03:12	1137365.4	9.4		
	09/29/2021 04:12	1137368.0	2.6		
	09/29/2021 05:12	1137368.0	0.0		
	09/29/2021 06:12	1137368.0	0.0		
×	09/29/2021 07:12	1137508.3	140.3		
	09/29/2021 08:12	1137508.3	0.0		
	09/29/2021 09:12	1137508.3	0.0		
	09/29/2021 10:12	1137508.3	0.0	-	
					
	09/29/2021 11:12	1137508.3	0.0		<u> </u>
	09/29/2021 12:12	1137508.3	0.0		
	09/29/2021 13:12	1137508.3	0.0		
	09/29/2021 14:12	1137508.3	0.0		
	09/29/2021 15:12	1137508.3	0.0		
	09/29/2021 16:12	1137508.3	0.0		
	09/29/2021 17:12	1137508.3	0.0		
c	09/29/2021 18:12	11137627.5	119.2		
	09/29/2021 19:12	1137840.3	212.8		
	09/29/2021 20:12	1137841.5	1.2		
	09/29/2021 21:12	1137841.5	0.0	 	-
	09/29/2021 22:12	1137841.5	0.0		
-	09/29/2021 23:12	1137841.5	0.0		
	09/30/2021 00:12	1137841.5	0.0		
	09/30/2021 01:12	1137841.5	0.0		
	09/30/2021 02:12	1137841.5	0.0		
	09/30/2021 03:12	1137841.5	0.0		
	09/30/2021 04:12	1137841.5	0.0		
	09/30/2021 05:12	1137841.5	0.0		
	09/30/2021 06:12	1137841.5	0.0		
×	09/30/2021 07:12	1137980.5	139.0		
	09/30/2021 08:12	1137980.5	0.0	- 	
	09/30/2021 09:12	1137980.5	0.0		
			0.0		
	09/30/2021 10:12	1137980.5	}	_	
	09/30/2021 11:12	1137980.5	0.0		
	09/30/2021 12:12	1137980.5	0.0		
	09/30/2021 13:12	1137980.5	0.0		
	09/30/2021 14:12	1137980.5	0.0		9
	09/30/2021 15:12	1137980.5	0.0	ļ	
	09/30/2021 16:12	1137980.5	0.0		
	09/30/2021 17:12	1137980.5	0.0		
0	09/30/2021 18:12	1138098.3	117.8		
೮		1138308.9	210.6		
	09/30/2021 20:12	1138308.9	0.0	1	
	09/30/2021 21:12	1138308.9	0.0	+	
			 		
	09/30/2021 22:12	1138308.9	0.0	1	
-	09/30/2021 23:12	1138308.9	0.0	_	
	10/01/2021 00:12	1138308.9	0.0		
	10/01/2021 01:12	1138308.9	0.0		
	10/01/2021 02:12	1138308.9	0.0		
	10/01/2021 03:12	1138308.9	0.0		
	10/01/2021 03.12	1100000.0	0.0	1	



Date Range 07/01/2014 - 06/30/2022



Project Number	Project Name		Group	Period Budget	Period Activity	Variance Favorable (Unfavorable)	Total Budget	Total Activity	Variance Favorable (Unfavorable)
<u>CIF 4910</u>	SE Colleciton Phase 3/4		DAMDWCA						
	Revenue								
	Account Key	Account Name							
	<u>CIF 4910</u>	CIF 4910		935,868.00	558,401.26	-377,466.74	935,868.00	558,401.26	-377,466.74
			Total Revenue:	935,868.00	558,401.26	-377,466.74	935,868.00	558,401.26	-377,466.74
		Tota	al CIF 4910 - SE Colleciton Phase 3/4:	935,868.00	558,401.26	-377,466.74	935,868.00	558,401.26	-377,466.74
<u>CIF 4911</u>	DA Village Liftstation and Force Revenue	emain Planning & De	DAMDWCA	Outs	tanding R	eceivable	- \$11,006.36		
	Account Key	Account Name							
	<u>CIF 4911</u>	CIF 4911	_	225,000.00	115,739.49	-109,260.51	225,000.00	115,739.49	-109,260.51
			Total Revenue:	225,000.00	115,739.49	-109,260.51	225,000.00	115,739.49	-109,260.51
	Total CI	F 4911 - DA Village Liftst	ation and Forcemain Planning & De:	225,000.00	115,739.49	-109,260.51	225,000.00	115,739.49	-109,260.51
<u>CIF 5168</u>	West Mesa PER Revenue		DAMDWCA	Outs	tanding R	eceivable	- \$107,968.44	4	
	Account Key	Account Name							
	<u>CIF 5168</u>	West Mesa PER	_	93,533.00	0.00	-93,533.00	93,533.00	0.00	-93,533.00
			Total Revenue:	93,533.00	0.00	-93,533.00	93,533.00	0.00	-93,533.00
			Total CIF 5168 - West Mesa PER:	93,533.00	0.00	-93,533.00	93,533.00	0.00	-93,533.00
<u>CIF 5523</u>	Dona Ana Village Liftstation & Revenue	Forcemain	DAMDWCA	Outst	anding Re	ceivable -	- \$88,806.40		
	Account Key	Account Name							
	<u>CIF 5523</u>	Dona Ana Village Lif	tstation & Forcemain	2,921,557.00	0.00	-2,921,557.00	2,921,557.00	0.00	-2,921,557.00
			Total Revenue:	2,921,557.00	0.00	-2,921,557.00	2,921,557.00	0.00	-2,921,557.00
		Total CIF 5523 - Dona	Ana Village Liftstation & Forcemain:	2,921,557.00	0.00	-2,921,557.00	2,921,557.00	0.00	-2,921,557.00
SAP 20-E2119-STB	Picacho Hills Arroyo PER Revenue		DAMDWCA						
	Account Key	Account Name	DED	50,000.00	0.00	-50,000.00	50,000.00	0.00	-50,000.00
	<u>SAP 20-E2119-STB</u>	Picacho Hills Arroyo	Total Revenue:	50,000.00	0.00	-50,000.00	50,000.00	0.00	-50,000.00
			_			•	·		•
		Total SAP 20-E	2119-STB - Picacho Hills Arroyo PER:	50,000.00	0.00	-50,000.00	50,000.00	0.00	-50,000.00

12/10/2021 2:30:20 PM Page 1 of 3

Project Budget Report Date Range 07/01/2014 - 06/30/2022

Duniant Number	Duningt Name	Crown	Period Budget	Period Activity	Variance Favorable (Unfavorable)	Total Budget	Total Activity	Variance Favorable
Project Number SAP 21-E2318-STB	Project Name	Group DAMDWCA	Period Budget	Period Activity	(Untavorable)	rotai budget	Total Activity	(Unfavorable)
3AP 21-E2318-31B	Picacho Hills Arroyo PER Revenue	DAMDWCA						
	Account Key	Account Name						
	SAP 21-E2318-STB	Picacho Hills Arroyo PER	100,000.00	0.00	-100,000.00	100,000.00	0.00	-100,000.00
	<u> </u>	Total Revenue:	100,000.00	0.00	-100,000.00	100,000.00	0.00	-100,000.00
		_	· · · · · · · · · · · · · · · · · · ·		<u> </u>			•
		Total SAP 21-E2318-STB - Picacho Hills Arroyo PER:	100,000.00	0.00	-100,000.00	100,000.00	0.00	-100,000.00
USDA Equipment	USDA Equipment	DAMDWCA						
	Revenue							
	Account Key	Account Name						
	USDA Equipment	USDA Equipment	100,000.00	0.00	-100,000.00	100,000.00	0.00	-100,000.00
		Total Revenue:	100,000.00	0.00	-100,000.00	100,000.00	0.00	-100,000.00
		Total USDA Equipment - USDA Equipment:	100,000.00	0.00	-100,000.00	100,000.00	0.00	-100,000.00
USDA SE Collection	USDA SE Collection	DAMDWCA						
OSDA SE CONCULION	Revenue	BANDWCA						
	Account Key	Account Name						
	USDA SE Collection	USDA SE Collection	15,252,100.00	0.00	-15,252,100.00	15,252,100.00	0.00	-15,252,100.00
	<u> </u>	Total Revenue:	15,252,100.00	0.00	-15,252,100.00	15,252,100.00	0.00	-15,252,100.00
		Total USDA SE Collection - USDA SE Collection:	15,252,100.00	0.00	-15,252,100.00	15,252,100.00	0.00	-15,252,100.00
						11 44.00		
WTB 5415	Dona Ana Water Tank Rehab Revenue	DAMDWCA		Outstand	ing Receiv	able - \$1,08	8,344.07	
	Account Key	Account Name						
	WTB 5415	Dona Ana Water Tank Rehab	2,500,000.00	0.00	-2,500,000.00	2,500,000.00	0.00	-2,500,000.00
		Total Revenue:	2,500,000.00	0.00	-2,500,000.00	2,500,000.00	0.00	-2,500,000.00
		Total WTB 5415 - Dona Ana Water Tank Rehab:	2,500,000.00	0.00	-2,500,000.00	2,500,000.00	0.00	-2,500,000.00
		Report Total:	22,178,058.00	674,140.75	-21,503,917.25	22,178,058.00	674,140.75	-21,503,917.25

Total Outstanding Receivable \$1,296,125.27

12/10/2021 2:30:20 PM Page 2 of 3

Project Budget Report Date Range 07/01/2014 - 06/30/2022

Group Totals

			Variance			Variance
			Favorable			Favorable
Group	Period Budget	Period Activity	(Unfavorable)	Total Budget	Total Activity	(Unfavorable)
DAMDWCA	22,178,058.00	674,140.75	-21,503,917.25	22,178,058.00	674,140.75	-21,503,917.25
Report Revenues Over/(Under) Expenses:	22,178,058.00	674,140.75	-21,503,917.25	22,178,058.00	674,140.75	-21,503,917.25

Type Totals

			Variance			Variance
			Favorable			Favorable
Туре	Period Budget	Period Activity	(Unfavorable)	Total Budget	Total Activity	(Unfavorable)
Federal Funding	15,352,100.00	0.00	-15,352,100.00	15,352,100.00	0.00	-15,352,100.00
State Funding	6,825,958.00	674,140.75	-6,151,817.25	6,825,958.00	674,140.75	-6,151,817.25
Report Revenues Over/(Under) Expenses:	22,178,058.00	674,140.75	-21,503,917.25	22,178,058.00	674,140.75	-21,503,917.25

12/10/2021 2:30:20 PM Page 3 of 3

Executive Director Report November 2021

<u>Financial Report</u> – Financials have completed for November 2021. The October and November financials have been provided.

Other COVID Related Items

• We currently do not have any staff members quarantined for any COVID related reasons.

Project Updates

- Southeast Collection System Phase 3 this project is complete and final reimbursement has been sent to the funding agency.
- Water and Wastewater Standards We have received the draft and we are reviewing it internally to provide feedback.
- **Dona Ana Village Lift Station and Forcemain** We have received final approval from NMED CPB. The project is ready to go to bid.
- **Southeast Collection System Final Phase** design has reached 95% completion; plans are being finalized to be sent to USDA.
- Parking Lot Improvements All permits have been approved and the project is ready to bid.
- West Mesa PER the PER is currently in process and the final PER is expected to be completed my mid December.
- **Dona Ana Water Tank Rehabilitation** has been granted final approval and our funding is expected to close on December 30th. The project is expected to begin advertising in mid-December with bid opening in mid-January.
- **Picacho Hills Sewer Main Protection** our Engineers have begun preliminary work on the study.

Funding Applications

- USDA RD we received our Letter of Conditions (LOC) on July 31, 2019 and we have completed 75% of the items in the LOC and we should be ready to submit for closing instruction in January.
- Water Trust Board- 5415 is scheduled to close on December 30, 2021
- Colonias Infrastructure is schedule to close on February 25, 2022
- New Mexico Finance Authority Planning Grant we will be submitting 2 applications to begin creating an Asset Management Plan as well as a Water Master Plan. These applications will be for \$50,000 each, a date for submission has not be identified yet.
- I have provided a Funding Report on our current funding.

Subdivisions

- **Vista Rancho** The developer has resubmitted phase 2 for review and we are currently only reviewing that phase.
- Flemish Subdivision The developer has resubmitted the subdivision for review.
- **Westland Subdivision** The request is to subdivide 14 acres into 2 small parcels and 1 large parcel. The developer is currently working on securing water rights and finalizing utility plans for review.

Other Matters

- No new operator certifications were obtained this month.
- A Water Rights table as of November 30th has been provide in the package.
- We are still receiving applications for the Southeast Collection project; we have currently received 445 complete applications.

	DONA ANA MDWCA WATER RIGHTS DETAIL											
			Groun	dwater								
	As of November 30, 2021											
System	OSE File No.	Name of Seller	Amount (AFY)	Vested (AFY)	Inchoate	Priority date	OSE Transfer Date	POD				
Dona Ana	LRG-1905	Total		2109.27								
	LRG-1905	Declared		1822.7		1960						
	LRG-667	Hurley		48.25		1948	1994					
	LRG-4245	McKibben		2.18		1941	1998					
	LRG-4593	Luchini		38.69		1953	1994					
	LRG-4921-A	Strauss (Lalloo)		45		1967(1951)	1998					
	LRG-4921-C	Strauss/Sidco		40		1967	1999					
LRG-6014-A Jacquez				8.87		1965	1994					
	LRG-8018-A Medrano 2 3.5		1976	1997								
	LRG-8513-A	Martinez		4.83		1955	955 1997					
	LRG-8515-B	Backen		10.63		1955	1996					
	LRG-1875-1	Buena Vista Dairy		62.5		1945	5/15/2020					
	LRG-7869-2	Buena Vista Dairy		167.128		1955	5/15/2020					
Fort Selden	LRG-80	Total		223.21								
	LRG-80	Ft Selden Water Co		198.43		1948	2013					
	LRG-31	Duval		24.78		1949	2018					
Picacho Hills	LRG-4250-B	PHUC		451.5		1960	2013					
Fairview	LRG-158801	Fairview Estates Water Co.		43.15		1974	2013					
West Mesa	LRG-7216	West Mesa Water Co.		242		1978	2019					
Hust	LRG-23	Hust		10.426		1954	2012					
Westmoreland	LRG-5121		417.4	82		1962	2002					

Total 3161.556

DONA ANA MDWCA WATER RIGHTS DETAIL											
Surface Water											
As of November 30, 2021											
Name of Seller No. (Acres) EBID W/R Dated Primary G/W Suppl. G/W											
Cosimati	939100	11.25	11.26	2004	_						
GreyFox	64450	29.568	33.89	2006		Yes					
Katerina	31925, 31975, 32075	66.6	67.66	2008	No	No					
MDM-One	953200	8.16	8.16	2008		Yes					
Hust	34500	9.99	9.99	2009	Yes (4.01)	Yes					
San Ban	103100	7.46	8.08	2009	,	Yes					
Picacho Valley Group	843950	22.95	23.34	2009	Yes (4.01)	Yes					
Rosales	1365400	6.22	9.44	2011	?	Maybe					
	Total	162.198	171.82			•					



Bank Transaction Report

Transaction Detail

Issued Date Range: 10/01/2021 - 10/31/2021

Cleared Date Range: -

Bank Account Deraing Account Deraing Account Deraing Accounts Deraing Accounts Deraing Accounts Payable Outstanding Bank Draft -223.75	Issued Date	Cleared Date	Number	Description	Module	Status	Tuno	Amount
Name				Description	Module	Status	Type	Amount
10/52/2021								
10/25/2021		•	DFT0064FY22	Internal Revenue Service	Accounts Pavable	Outstanding	Bank Draft	-223.76
10/25/2021					•	ŭ		
Check Series Series<					•	•		
Check Check	-, -, -							
10/21/2021 10/31/2021 28606 8 X 8 INC Accounts Payable Cleared Check -1,156.91 10/21/2021 10/31/2021 28606 Advanced Communications & Electronics, Inc. Accounts Payable Cleared Check -143.33 10/21/2021 10/31/2021 28608 Big Star Hardware LLC Accounts Payable Cleared Check -57.10 10/21/2021 10/31/2021 28609 Bohannan Huston Accounts Payable Cleared Check -14,295.63 10/21/2021 10/31/2021 28610 Bohannan Huston Accounts Payable Cleared Check -13,593.61 10/21/2021 10/31/2021 28611 Bohannan Huston Accounts Payable Cleared Check -13,593.61 10/21/2021 10/31/2021 28613 Bohannan Huston Accounts Payable Cleared Check -14,824.29 10/21/2021 10/31/2021 28613 Celina M Apodaca Accounts Payable Outstanding Check -54.16 10/21/2021 10/31/2021 28614 Century Link Accounts Payable Cleared Check -7.11.5 (10/21/2021 10/31/2021 28615 City of Las Cruces Accounts Payable Cleared Check -7.236.69 10/21/2021 10/31/2021 28615 City of Las Cruces Accounts Payable Cleared Check -7.236.69 10/21/2021 10/31/2021 28615 City of Las Cruces Accounts Payable Cleared Check -7.236.69 10/21/2021 10/31/2021 28615 City of Las Cruces Accounts Payable Cleared Check -438.07 10/21/2021 10/31/2021 28615 City of Las Cruces Accounts Payable Cleared Check -438.07 10/21/2021 10/31/2021 28615 City of Las Cruces Accounts Payable Cleared Check -7.22.74 10/21/2021 10/31/2021 28615 City of Las Cruces Accounts Payable Cleared Check -7.22.74 10/21/2021 10/31/2021 28615 City of Las Cruces Accounts Payable Cleared Check -7.22.74 10/21/2021 10/31/2021 28622 Comcast Accounts Payable Cleared Check -7.22.74 10/21/2021 10/31/2021 28622 Comcast Accounts Payable Cleared Check -7.22.74 10/21/2021 10/31/2021 28622 Comcast Accounts Payable Cleared Check -7.22.74 10/21/202	Chask						• • • • • • • • • • • • • • • • • • • •	
10/11/2021 10/31/2021 28605 Advanced Communications & Electronics, Inc. Accounts Payable Cleared Check -143.33 10/21/2021 28607 AFIAC AFIAC Accounts Payable Cleared Check -557.01 10/21/2021 10/31/2021 28609 Big Star Hardware LLC Accounts Payable Cleared Check -521.97 10/21/2021 10/31/2021 28609 Bohannan Huston Accounts Payable Cleared Check -14.295.63 10/21/2021 10/31/2021 28610 Bohannan Huston Accounts Payable Cleared Check -12.595.63 10/21/2021 28611 Bohannan Huston Accounts Payable Cleared Check -14.824.29 10/21/2021 28612 Celina M Apodaca Accounts Payable Outstanding Check -54.16 10/21/2021 28613 Celina M Apodaca Accounts Payable Outstanding Check -54.16 10/21/2021 10/31/2021 28615 Century Link Accounts Payable Cleared Check -7.13.69 10/21/2021 10/31/2021 28615 City of Las Cruces Accounts Payable Cleared Check -7.23.69 10/21/2021 10/31/2021 28615 City of Las Cruces Accounts Payable Cleared Check -7.23.69 10/21/2021 10/31/2021 28615 City of Las Cruces Accounts Payable Cleared Check -438.07 10/21/2021 10/31/2021 28615 City of Las Cruces Accounts Payable Cleared Check -438.07 10/21/2021 10/31/2021 28615 City of Las Cruces Accounts Payable Cleared Check -438.07 10/21/2021 10/31/2021 28619 City of Las Cruces Accounts Payable Cleared Check -438.07 10/21/2021 10/31/2021 28619 City of Las Cruces Accounts Payable Cleared Check -438.07 10/21/2021 10/31/2021 28619 City of Las Cruces Accounts Payable Cleared Check -438.07 10/21/2021 10/31/2021 28619 City of Las Cruces Accounts Payable Cleared Check -438.07 10/21/2021 10/31/2021 28620 City of Las Cruces Accounts Payable Cleared Check -438.07 10/21/2021 10/31/2021 28623 Comcast Accounts Payable Cleared Check -436.07 10/21/2021 10/31/2021 28623 Comcast A		10/31/2021	28605	8 X 8 INC	Accounts Payable	Cleared	Chack	-1 156 01
10/21/2021					•			•
10/21/2021				•	•			
10/21/2021 10/31/2021 28609 Bohannan Huston Accounts Payable Cleared Check -14,295.63 10/21/2021 10/31/2021 28611 Bohannan Huston Accounts Payable Cleared Check -23,593.61 10/21/2021 10/31/2021 28611 Bohannan Huston Accounts Payable Cleared Check -14,824.29 10/21/2021 28612 Celina M Apodaca Accounts Payable Outstanding Check -54.16 10/21/2021 28613 Celina M Apodaca Accounts Payable Outstanding Check -54.16 10/21/2021 10/31/2021 28614 Century Link Accounts Payable Cleared Check -7.115 10/21/2021 10/31/2021 28615 City of Las Cruces Accounts Payable Cleared Check -7.236.69 10/21/2021 10/31/2021 28616 City of Las Cruces Accounts Payable Cleared Check -438.07 10/21/2021 10/31/2021 28617 City of Las Cruces Accounts Payable Cleared Check -438.07 10/21/2021 10/31/2021 28617 City of Las Cruces Accounts Payable Cleared Check -438.07 10/21/2021 10/31/2021 28619 City of Las Cruces Accounts Payable Cleared Check -438.07 10/21/2021 10/31/2021 28619 City of Las Cruces Accounts Payable Cleared Check -438.07 10/21/2021 10/31/2021 28620 City of Las Cruces Accounts Payable Cleared Check -438.07 10/21/2021 10/31/2021 28620 City of Las Cruces Accounts Payable Cleared Check -438.07 10/21/2021 10/31/2021 28620 City of Las Cruces Accounts Payable Cleared Check -307.82 10/21/2021 10/31/2021 28622 Comcast Accounts Payable Cleared Check -307.82 10/21/2021 10/31/2021 28624 Comcast Accounts Payable Cleared Check -308.08 10/21/2021 10/31/2021 28624 Core & Main LP Accounts Payable Cleared Check -490.07 10/21/2021 10/31/2021 28625 Comcast Accounts Payable Cleared Check -490.07 10/21/2021 10/31/2021 28625 Core & Main LP Accounts Payable Cleared Check -490.07 10/21/2021 10/31/2021 28625 Core & Main LP Accounts Payable Clea					,			
10/21/2021					•			
10/21/2021 10/31/2021 28611 Bohannan Huston Accounts Payable Cleared Check -14,824.29 10/21/2021 28613 Celina M Apodaca Accounts Payable Outstanding Check -54.16 10/21/2021 10/31/2021 28614 Century Link Accounts Payable Cleared Check -7.1.15 10/21/2021 10/31/2021 28615 City of Las Cruces Accounts Payable Cleared Check -7.236.69 10/21/2021 10/31/2021 28616 City of Las Cruces Accounts Payable Cleared Check -7.236.69 10/21/2021 10/31/2021 28616 City of Las Cruces Accounts Payable Cleared Check -7.236.69 10/21/2021 10/31/2021 28618 City of Las Cruces Accounts Payable Cleared Check -7.236.69 10/21/2021 10/31/2021 28618 City of Las Cruces Accounts Payable Cleared Check -438.07 10/21/2021 10/31/2021 28618 City of Las Cruces Accounts Payable Cleared Check -438.07 10/21/2021 10/31/2021 28619 City of Las Cruces Accounts Payable Cleared Check -7.22.74 10/21/2021 10/31/2021 28620 City of Las Cruces Accounts Payable Cleared Check -7.22.74 10/21/2021 10/31/2021 28620 City of Las Cruces Accounts Payable Cleared Check -7.22.74 10/21/2021 10/31/2021 28621 Comcast Accounts Payable Cleared Check -307.82 10/21/2021 10/31/2021 28622 Comcast Accounts Payable Cleared Check -307.82 10/21/2021 10/31/2021 28624 Core & Main LP Accounts Payable Cleared Check -4.911.15 10/21/2021 10/31/2021 28625 Core & Main LP Accounts Payable Cleared Check -4.911.15 10/21/2021 10/31/2021 28628 Core & Main LP Accounts Payable Cleared Check -4.911.15 10/21/2021 10/31/2021 28629 Dona Ana County Accounts Payable Cleared Check -4.918.45 10/21/2021 10/31/2021 28629 Dona Ana County Accounts Payable Cleared Check -4.918.45 10/21/2021 10/31/2021 28621 Dona Ana County Accounts Payable Outstanding Check -4.918.25					•			•
10/21/2021 28612 Celina M Apodaca Accounts Payable Outstanding Check -54.16 10/21/2021 10/31/2021 28613 Celina M Apodaca Accounts Payable Outstanding Check -54.16 10/21/2021 10/31/2021 28614 Century Link Accounts Payable Cleared Check -7.115 10/21/2021 10/31/2021 28615 City of Las Cruces Accounts Payable Cleared Check -7.236.69 10/21/2021 10/31/2021 28616 City of Las Cruces Accounts Payable Cleared Check -1.592.08 10/21/2021 10/31/2021 28618 City of Las Cruces Accounts Payable Cleared Check -438.07 10/21/2021 10/31/2021 28618 City of Las Cruces Accounts Payable Cleared Check -438.07 10/21/2021 10/31/2021 28618 City of Las Cruces Accounts Payable Cleared Check -438.07 10/21/2021 10/31/2021 28619 City of Las Cruces Accounts Payable Cleared Check -722.74 10/21/2021 10/31/2021 28620 City of Las Cruces Accounts Payable Cleared Check -722.74 10/21/2021 10/31/2021 28621 Comeast Accounts Payable Cleared Check -307.82 10/21/2021 10/31/2021 28622 Comcast Accounts Payable Cleared Check -307.82 10/21/2021 10/31/2021 28622 Comcast Accounts Payable Cleared Check -326.48 10/21/2021 10/31/2021 28623 Comcast Accounts Payable Cleared Check -326.48 10/21/2021 10/31/2021 28625 Core & Main LP Accounts Payable Cleared Check -316.87 10/21/2021 10/31/2021 28625 Core & Main LP Accounts Payable Cleared Check -516.89 10/21/2021 10/31/2021 28626 Core & Main LP Accounts Payable Cleared Check -516.89 10/21/2021 10/31/2021 28625 Core & Main LP Accounts Payable Cleared Check -56.89 10/21/2021 10/31/2021 28626 Core & Main LP Accounts Payable Cleared Check -56.89 10/21/2021 10/31/2021 28626 Core & Main LP Accounts Payable Cleared Check -56.89 10/21/2021 10/31/2021 28626 Dona Ana County Accounts Payable Cleared Check					•			· ·
10/21/2021		10/31/2021			•			•
10/21/2021 10/31/2021 28614 Century Link Accounts Payable Cleared Check -7.1.5 10/21/2021 10/31/2021 28615 City of Las Cruces Accounts Payable Cleared Check -7,236.69 10/21/2021 10/31/2021 28616 City of Las Cruces Accounts Payable Cleared Check -1,592.08 10/21/2021 10/31/2021 28618 City of Las Cruces Accounts Payable Cleared Check -438.07 10/21/2021 10/31/2021 28618 City of Las Cruces Accounts Payable Cleared Check -438.07 10/21/2021 10/31/2021 28619 City of Las Cruces Accounts Payable Cleared Check -722.74 10/21/2021 10/31/2021 28620 City of Las Cruces Accounts Payable Cleared Check -16.87 10/21/2021 10/31/2021 28620 City of Las Cruces Accounts Payable Cleared Check -16.87 10/21/2021 10/31/2021 28623 Comcast				·	•	•		
10/21/2021 10/31/2021 28615 City of Las Cruces Accounts Payable Cleared Check -7,236.69 10/21/2021 10/31/2021 28616 City of Las Cruces Accounts Payable Cleared Check -1,592.08 10/21/2021 10/31/2021 28617 City of Las Cruces Accounts Payable Cleared Check -438.07 10/21/2021 10/31/2021 28618 City of Las Cruces Accounts Payable Cleared Check -438.07 10/21/2021 10/31/2021 28619 City of Las Cruces Accounts Payable Cleared Check -722.74 10/21/2021 10/31/2021 28620 City of Las Cruces Accounts Payable Cleared Check -16.87 10/21/2021 10/31/2021 28621 Comcast Accounts Payable Cleared Check -307.82 10/21/2021 10/31/2021 28622 Comcast Accounts Payable Cleared Check -407.27 10/21/2021 10/31/2021 28623 Comcast Accounts Payable Cleared Check -407.27 10/21/2021 10/31/2021 28623 Comcast Accounts Payable Cleared Check -326.48 10/21/2021 10/31/2021 28624 Core & Main LP Accounts Payable Cleared Check -1,911.16 10/21/2021 10/31/2021 28625 Core & Main LP Accounts Payable Cleared Check -916.77 10/21/2021 10/31/2021 28626 Core & Main LP Accounts Payable Cleared Check -916.77 10/21/2021 10/31/2021 28627 Delta Dental of New Mexico Accounts Payable Cleared Check -916.89 10/21/2021 10/31/2021 28627 Delta Dental of New Mexico Accounts Payable Cleared Check -913.84 10/21/2021 28629 Dona Ana County Accounts Payable Outstanding Check -208.03 10/21/2021 28631 Dona Ana County Accounts Payable Outstanding Check -331.25 10/21/2021 28631 Dona Ana County Accounts Payable Outstanding Check -331.25 10/21/2021 28632 Dona Ana County Accounts Payable Outstanding Check -331.25 10/21/2021 28632 Dona Ana County Accounts Payable Outstanding Check -320.00 -320.00 -320.00 -320.00 -320.00 -320.00 -320.00 -320.00 -320.00 -320.00 -320.00		10/31/2021		·	•	•		
10/21/2021 10/31/2021 28616 City of Las Cruces Accounts Payable Cleared Check -1,592.08				•	•			
10/21/2021 10/31/2021 28617 City of Las Cruces Accounts Payable Cleared Check -438.07 10/21/2021 10/31/2021 28618 City of Las Cruces Accounts Payable Cleared Check -438.07 10/21/2021 10/31/2021 28619 City of Las Cruces Accounts Payable Cleared Check -722.74 10/21/2021 10/31/2021 28620 City of Las Cruces Accounts Payable Cleared Check -16.87 10/21/2021 10/31/2021 28621 Comcast Accounts Payable Cleared Check -307.82 10/21/2021 10/31/2021 28623 Comcast Accounts Payable Cleared Check -470.27 10/21/2021 10/31/2021 28623 Comeast Accounts Payable Cleared Check -326.48 10/21/2021 10/31/2021 28624 Core & Main LP Accounts Payable Cleared Check -916.77 10/21/2021 10/31/2021 28625 Core & Main LP Accounts Payable				•	•			•
10/21/2021 10/31/2021 28618 City of Las Cruces Accounts Payable Cleared Check -438.07 10/21/2021 10/31/2021 28619 City of Las Cruces Accounts Payable Cleared Check -722.74 10/21/2021 10/31/2021 28620 City of Las Cruces Accounts Payable Cleared Check -16.87 10/21/2021 10/31/2021 28621 Comcast Accounts Payable Cleared Check -307.82 10/21/2021 10/31/2021 28622 Comcast Accounts Payable Cleared Check -430.48 10/21/2021 10/31/2021 28623 Comcast Accounts Payable Cleared Check -326.48 10/21/2021 10/31/2021 28624 Core & Main LP Accounts Payable Cleared Check -1911.76 10/21/2021 10/31/2021 28626 Core & Main LP Accounts Payable Cleared Check -916.77 10/21/2021 10/31/2021 28626 Delta Dental of New Mexico Accounts Paya				•	•			· ·
10/21/2021 10/31/2021 28619 City of Las Cruces Accounts Payable Cleared Check -722.74 10/21/2021 10/31/2021 28620 City of Las Cruces Accounts Payable Cleared Check -16.87 10/21/2021 10/31/2021 28621 Comcast Accounts Payable Cleared Check -307.82 10/21/2021 10/31/2021 28622 Comcast Accounts Payable Cleared Check -407.27 10/21/2021 10/31/2021 28623 Comcast Accounts Payable Cleared Check -326.48 10/21/2021 10/31/2021 28624 Core & Main LP Accounts Payable Cleared Check -1,911.16 10/21/2021 10/31/2021 28625 Core & Main LP Accounts Payable Cleared Check -916.77 10/21/2021 10/31/2021 28626 Core & Main LP Accounts Payable Cleared Check -6,689.41 10/21/2021 10/31/2021 28627 Delta Dental of New Mexico Accounts Payable Outstanding Check -913.84 10/21/2021				•	•			
10/21/2021 10/31/2021 28620 City of Las Cruces Accounts Payable Cleared Check -16.87 10/21/2021 10/31/2021 28621 Comcast Accounts Payable Cleared Check -307.82 10/21/2021 10/31/2021 28622 Comcast Accounts Payable Cleared Check -407.27 10/21/2021 10/31/2021 28623 Comcast Accounts Payable Cleared Check -326.48 10/21/2021 10/31/2021 28624 Core & Main LP Accounts Payable Cleared Check -1,911.16 10/21/2021 10/31/2021 28625 Core & Main LP Accounts Payable Cleared Check -916.77 10/21/2021 10/31/2021 28626 Core & Main LP Accounts Payable Cleared Check -6,689.41 10/21/2021 10/31/2021 28626 Core & Main LP Accounts Payable Cleared Check -6,689.41 10/21/2021 10/21/2021 28628 Dona Ana County Accounts Payable				•	•			
10/21/2021 10/31/2021 28621 Comcast Accounts Payable Cleared Check -307.82 10/21/2021 10/31/2021 28622 Comcast Accounts Payable Cleared Check -407.27 10/21/2021 10/31/2021 28623 Comcast Accounts Payable Cleared Check -326.48 10/21/2021 10/31/2021 28624 Core & Main LP Accounts Payable Cleared Check -916.77 10/21/2021 10/31/2021 28625 Core & Main LP Accounts Payable Cleared Check -916.77 10/21/2021 10/31/2021 28626 Core & Main LP Accounts Payable Cleared Check -6,689.41 10/21/2021 10/31/2021 28627 Delta Dental of New Mexico Accounts Payable Cleared Check -913.84 10/21/2021 28628 Dona Ana County Accounts Payable Outstanding Check -280.00 10/21/2021 28630 Dona Ana County Accounts Payable Outstanding Check			28620	City of Las Cruces	Accounts Payable	Cleared	Check	-16.87
10/21/2021 10/31/2021 28623 Comcast Accounts Payable Cleared Check -326.48 10/21/2021 10/31/2021 28624 Core & Main LP Accounts Payable Cleared Check -1,911.16 10/21/2021 10/31/2021 28625 Core & Main LP Accounts Payable Cleared Check -916.77 10/21/2021 10/31/2021 28626 Core & Main LP Accounts Payable Cleared Check -6,689.41 10/21/2021 10/31/2021 28627 Delta Dental of New Mexico Accounts Payable Cleared Check -913.84 10/21/2021 28628 Dona Ana County Accounts Payable Outstanding Check -260.00 10/21/2021 28629 Dona Ana County Accounts Payable Outstanding Check -331.25 10/21/2021 28630 Dona Ana County Accounts Payable Outstanding Check -1,738.25 10/21/2021 28631 Dona Ana County Accounts Payable Outstanding Check -1,738.25 10/21/2021 28632 Dona Ana County Accounts Payable <td></td> <td></td> <td>28621</td> <td>Comcast</td> <td></td> <td>Cleared</td> <td>Check</td> <td>-307.82</td>			28621	Comcast		Cleared	Check	-307.82
10/21/2021 10/31/2021 28624 Core & Main LP Accounts Payable Cleared Check -1,911.16 10/21/2021 10/31/2021 28625 Core & Main LP Accounts Payable Cleared Check -916.77 10/21/2021 10/31/2021 28626 Core & Main LP Accounts Payable Cleared Check -6,689.41 10/21/2021 10/31/2021 28627 Delta Dental of New Mexico Accounts Payable Cleared Check -913.84 10/21/2021 28628 Dona Ana County Accounts Payable Outstanding Check -260.00 10/21/2021 28630 Dona Ana County Accounts Payable Outstanding Check -331.25 10/21/2021 28631 Dona Ana County Accounts Payable Outstanding Check -1,738.25 10/21/2021 28632 Dona Ana County Accounts Payable Outstanding Check -1,738.25 10/21/2021 28632 Dona Ana County Accounts Payable Outstanding Check -1,738.25	10/21/2021	10/31/2021	28622	Comcast	Accounts Payable	Cleared	Check	-407.27
10/21/2021 10/31/2021 28625 Core & Main LP Accounts Payable Cleared Check -916.77 10/21/2021 10/31/2021 28626 Core & Main LP Accounts Payable Cleared Check -6,689.41 10/21/2021 10/31/2021 28627 Delta Dental of New Mexico Accounts Payable Cleared Check -913.84 10/21/2021 28628 Dona Ana County Accounts Payable Outstanding Check -260.00 10/21/2021 28629 Dona Ana County Accounts Payable Outstanding Check -331.25 10/21/2021 28630 Dona Ana County Accounts Payable Outstanding Check -1,738.25 10/21/2021 28631 Dona Ana County Accounts Payable Outstanding Check -1,738.25 10/21/2021 28632 Dona Ana County Accounts Payable Outstanding Check -1,738.25	10/21/2021	10/31/2021	28623	Comcast	Accounts Payable	Cleared	Check	-326.48
10/21/202110/31/202128626Core & Main LPAccounts PayableClearedCheck-6,689.4110/21/202110/31/202128627Delta Dental of New MexicoAccounts PayableClearedCheck-913.8410/21/202128628Dona Ana CountyAccounts PayableOutstandingCheck-260.0010/21/202128629Dona Ana CountyAccounts PayableOutstandingCheck-208.0310/21/202128630Dona Ana CountyAccounts PayableOutstandingCheck-331.2510/21/202128631Dona Ana CountyAccounts PayableOutstandingCheck-1,738.2510/21/202128632Dona Ana CountyAccounts PayableOutstandingCheck-210.50	10/21/2021	10/31/2021	28624	Core & Main LP	Accounts Payable	Cleared	Check	-1,911.16
10/21/202110/31/202128627Delta Dental of New MexicoAccounts PayableClearedCheck-913.8410/21/202128628Dona Ana CountyAccounts PayableOutstandingCheck-260.0010/21/202128629Dona Ana CountyAccounts PayableOutstandingCheck-208.0310/21/202128630Dona Ana CountyAccounts PayableOutstandingCheck-331.2510/21/202128631Dona Ana CountyAccounts PayableOutstandingCheck-1,738.2510/21/202128632Dona Ana CountyAccounts PayableOutstandingCheck-210.50	10/21/2021	10/31/2021	28625	Core & Main LP	Accounts Payable	Cleared	Check	-916.77
10/21/202128628Dona Ana CountyAccounts PayableOutstandingCheck-260.0010/21/202128629Dona Ana CountyAccounts PayableOutstandingCheck-208.0310/21/202128630Dona Ana CountyAccounts PayableOutstandingCheck-331.2510/21/202128631Dona Ana CountyAccounts PayableOutstandingCheck-1,738.2510/21/202128632Dona Ana CountyAccounts PayableOutstandingCheck-210.50	10/21/2021	10/31/2021	<u>28626</u>	Core & Main LP	Accounts Payable	Cleared	Check	-6,689.41
10/21/202128629Dona Ana CountyAccounts PayableOutstandingCheck-208.0310/21/202128630Dona Ana CountyAccounts PayableOutstandingCheck-331.2510/21/202128631Dona Ana CountyAccounts PayableOutstandingCheck-1,738.2510/21/202128632Dona Ana CountyAccounts PayableOutstandingCheck-210.50	10/21/2021	10/31/2021	28627	Delta Dental of New Mexico	Accounts Payable	Cleared	Check	-913.84
10/21/202128630Dona Ana CountyAccounts PayableOutstandingCheck-331.2510/21/202128631Dona Ana CountyAccounts PayableOutstandingCheck-1,738.2510/21/202128632Dona Ana CountyAccounts PayableOutstandingCheck-210.50	10/21/2021		28628	Dona Ana County	Accounts Payable	Outstanding	Check	-260.00
10/21/202128631Dona Ana CountyAccounts PayableOutstandingCheck-1,738.2510/21/202128632Dona Ana CountyAccounts PayableOutstandingCheck-210.50	10/21/2021		28629	Dona Ana County	Accounts Payable	Outstanding	Check	-208.03
10/21/2021 28632 Dona Ana County Accounts Payable Outstanding Check -210.50	10/21/2021		28630	Dona Ana County	Accounts Payable	Outstanding	Check	-331.25
	10/21/2021		<u>28631</u>	Dona Ana County	Accounts Payable	Outstanding	Check	-1,738.25
10/21/2021 28633 Dona Ana County Accounts Payable Outstanding Check -209.00	10/21/2021		28632	Dona Ana County	Accounts Payable	Outstanding	Check	-210.50
	10/21/2021		28633	Dona Ana County	Accounts Payable	Outstanding	Check	-209.00

11/30/2021 9:23:22 AM Page 1 of 6

Date Date Date Number Description Module Status Type Amount
10/21/2021 10/31/2021 28635 Dona Ana Mutual Domestic Water Consumers Association Accounts Payable Cleared Check -36.25 10/21/2021 10/31/2021 28636 Dona Ana Mutual Domestic Water Consumers Association Accounts Payable Cleared Check -80.29 10/21/2021 10/31/2021 28637 Dona Ana Mutual Domestic Water Consumers Association Accounts Payable Cleared Check -80.29 10/21/2021 10/31/2021 28638 DPC Industries, Inc. Accounts Payable Cleared Check -240.00 10/21/2021 10/31/2021 28639 DPC Industries, Inc. Accounts Payable Cleared Check -884.52 10/21/2021 10/31/2021 28640 DPC Industries, Inc. Accounts Payable Cleared Check -266.70 10/21/2021 10/31/2021 28641 Eagle Security, LLC Accounts Payable Cleared Check -162.71 10/21/2021 10/31/2021 28642 El Paso Electric Accounts Payable Cleared Check -3.128.40 10/21/2021 10/31/2021 28644 El Paso Electric Accounts Payable Cleared Check -277.83 10/21/2021 10/31/2021 28645 El Paso Electric
10/21/2021 10/31/2021 28636 Dona Ana Mutual Domestic Water Consumers Association Accounts Payable Cleared Check -80.29
10/21/2021 10/31/2021 28637 Dona Ana Mutual Domestic Water Consumers Association Accounts Payable Cleared Check -80.29 10/21/2021 10/31/2021 28638 DPC Industries, Inc. Accounts Payable Cleared Check -240.00 10/21/2021 10/31/2021 28640 DPC Industries, Inc. Accounts Payable Cleared Check -884.52 10/21/2021 10/31/2021 28640 DPC Industries, Inc. Accounts Payable Cleared Check -266.70 10/21/2021 10/31/2021 28641 Eagle Security, LLC Accounts Payable Cleared Check -162.71 10/21/2021 10/31/2021 28642 El Paso Electric Accounts Payable Cleared Check -3,128.40 10/21/2021 10/31/2021 28643 El Paso Electric Accounts Payable Cleared Check -127.16 10/21/2021 10/31/2021 28645 El Paso Electric Accounts Payable Cleared Check -27.783 10/21/2021 10/31/2021 286
10/21/2021
10/21/2021 10/31/2021 28649 DPC Industries, Inc. Accounts Payable Cleared Check -884.52 10/21/2021 10/31/2021 28640 DPC Industries, Inc. Accounts Payable Cleared Check -266.70 10/21/2021 10/31/2021 28641 Eagle Security, LLC Accounts Payable Cleared Check -162.71 10/21/2021 10/31/2021 28642 El Paso Electric Accounts Payable Cleared Check -3,128.40 10/21/2021 10/31/2021 28643 El Paso Electric Accounts Payable Cleared Check -470.74 10/21/2021 10/31/2021 28644 El Paso Electric Accounts Payable Cleared Check -127.16 10/21/2021 10/31/2021 28645 El Paso Electric Accounts Payable Cleared Check -277.83 10/21/2021 10/31/2021 28646 El Paso Electric Accounts Payable Cleared Check -49.64 10/21/2021 10/31/2021 28647 El Paso Electric Accounts Payable Cleared Check -49.64 10/21/2021 10/31/2021 28648 El Paso Electric Accounts Payable Cleared Check -65.39 10/21/2021 10/31/2021 28649 El Paso Electric Accounts Payable Cleared Check -653.93 10/21/2021 10/31/2021 28650 El Paso Electric Accounts Payable Cleared Check -653.93 10/21/2021 10/31/2021 28651 El Paso Electric Accounts Payable Cleared Check -653.93 10/21/2021 10/31/2021 28652 El Paso Electric Accounts Payable Cleared Check -15.76 10/21/2021 10/31/2021 28652 El Paso Electric Accounts Payable Cleared Check -15.76 10/21/2021 10/31/2021 28653 El Paso Electric Accounts Payable Cleared Check -15.76 10/21/2021 10/31/2021 28654 El Paso Electric Accounts Payable Cleared Check -15.76 10/21/2021 10/31/2021 28654 El Paso Electric Accounts Payable Cleared Check -15.76 10/21/2021 10/31/2021 28655 El Paso Electric Accounts Payable Cleared Check -15.76 10/21/2021 10/31/2021 28655 El Paso Electric Accounts Payable Cleared Check -15.76 10/21/2021 10/31/2021 28655 El Paso
10/21/2021 10/31/2021 28640 DPC Industries, Inc. Accounts Payable Cleared Check -266.70 10/21/2021 10/31/2021 28641 Eagle Security, LLC Accounts Payable Cleared Check -162.71 10/21/2021 10/31/2021 28642 El Paso Electric Accounts Payable Cleared Check -3,128.40 10/21/2021 10/31/2021 28643 El Paso Electric Accounts Payable Cleared Check -470.74 10/21/2021 10/31/2021 28644 El Paso Electric Accounts Payable Cleared Check -277.83 10/21/2021 10/31/2021 28646 El Paso Electric Accounts Payable Cleared Check -49.64 10/21/2021 10/31/2021 28647 El Paso Electric Accounts Payable Cleared Check -61.51 10/21/2021 10/31/2021 28648 El Paso Electric Accounts Payable Cleared Check -15.76 10/21/2021 10/31/2021 28649 El Paso Electric
10/21/2021 10/31/2021 28641 Eagle Security, LLC Accounts Payable Cleared Check -162.71 10/21/2021 10/31/2021 28642 El Paso Electric Accounts Payable Cleared Check -3,128.40 10/21/2021 10/31/2021 28643 El Paso Electric Accounts Payable Cleared Check -470.74 10/21/2021 10/31/2021 28644 El Paso Electric Accounts Payable Cleared Check -127.16 10/21/2021 10/31/2021 28645 El Paso Electric Accounts Payable Cleared Check -277.83 10/21/2021 10/31/2021 28646 El Paso Electric Accounts Payable Cleared Check -49.64 10/21/2021 10/31/2021 28648 El Paso Electric Accounts Payable Cleared Check -61.51 10/21/2021 10/31/2021 28649 El Paso Electric Accounts Payable Cleared Check -53.93 10/21/2021 10/31/2021 28650 El Paso Electric
10/21/2021 10/31/2021 28642 El Paso Electric Accounts Payable Cleared Check -3,128.40 10/21/2021 10/31/2021 28643 El Paso Electric Accounts Payable Cleared Check -470.74 10/21/2021 10/31/2021 28644 El Paso Electric Accounts Payable Cleared Check -277.83 10/21/2021 10/31/2021 28645 El Paso Electric Accounts Payable Cleared Check -277.83 10/21/2021 10/31/2021 28646 El Paso Electric Accounts Payable Cleared Check -49.64 10/21/2021 10/31/2021 28647 El Paso Electric Accounts Payable Cleared Check -61.51 10/21/2021 10/31/2021 28648 El Paso Electric Accounts Payable Cleared Check -15.76 10/21/2021 10/31/2021 28649 El Paso Electric Accounts Payable Cleared Check -653.93 10/21/2021 10/31/2021 28650 El Paso Electric Accounts Payable Cleared Check -15.76 10/21/2021
10/21/2021 10/31/2021 28643 El Paso Electric Accounts Payable Cleared Check -470.74 10/21/2021 10/31/2021 28644 El Paso Electric Accounts Payable Cleared Check -277.83 10/21/2021 10/31/2021 28645 El Paso Electric Accounts Payable Cleared Check -49.64 10/21/2021 10/31/2021 28646 El Paso Electric Accounts Payable Cleared Check -49.64 10/21/2021 10/31/2021 28647 El Paso Electric Accounts Payable Cleared Check -61.51 10/21/2021 10/31/2021 28648 El Paso Electric Accounts Payable Cleared Check -15.76 10/21/2021 10/31/2021 28649 El Paso Electric Accounts Payable Cleared Check -22.50 10/21/2021 10/31/2021 28650 El Paso Electric Accounts Payable Cleared Check -15.76 10/21/2021 10/31/2021 28652 El Paso Electric Acco
10/21/2021 10/31/2021 28644 El Paso Electric Accounts Payable Cleared Check -127.16 10/21/2021 10/31/2021 28645 El Paso Electric Accounts Payable Cleared Check -277.83 10/21/2021 10/31/2021 28646 El Paso Electric Accounts Payable Cleared Check -49.64 10/21/2021 10/31/2021 28648 El Paso Electric Accounts Payable Cleared Check -15.76 10/21/2021 10/31/2021 28649 El Paso Electric Accounts Payable Cleared Check -653.93 10/21/2021 10/31/2021 28650 El Paso Electric Accounts Payable Cleared Check -22.50 10/21/2021 10/31/2021 28651 El Paso Electric Accounts Payable Cleared Check -15.76 10/21/2021 10/31/2021 28652 El Paso Electric Accounts Payable Cleared Check -15.76 10/21/2021 10/31/2021 28653 El Paso Electric Acc
10/21/2021 10/31/2021 28645 El Paso Electric Accounts Payable Cleared Check -277.83 10/21/2021 10/31/2021 28646 El Paso Electric Accounts Payable Cleared Check -49.64 10/21/2021 10/31/2021 28647 El Paso Electric Accounts Payable Cleared Check -61.51 10/21/2021 10/31/2021 28648 El Paso Electric Accounts Payable Cleared Check -15.76 10/21/2021 10/31/2021 28649 El Paso Electric Accounts Payable Cleared Check -653.93 10/21/2021 10/31/2021 28650 El Paso Electric Accounts Payable Cleared Check -22.50 10/21/2021 10/31/2021 28651 El Paso Electric Accounts Payable Cleared Check -15.76 10/21/2021 10/31/2021 28652 El Paso Electric Accounts Payable Cleared Check -1,003.78 10/21/2021 10/31/2021 28653 El Paso Electric Accounts Payable Cleared Check -1,003.78 10/21/202
10/21/2021 10/31/2021 28646 El Paso Electric Accounts Payable Cleared Check -49.64 10/21/2021 10/31/2021 28647 El Paso Electric Accounts Payable Cleared Check -61.51 10/21/2021 10/31/2021 28648 El Paso Electric Accounts Payable Cleared Check -15.76 10/21/2021 10/31/2021 28649 El Paso Electric Accounts Payable Cleared Check -653.93 10/21/2021 10/31/2021 28650 El Paso Electric Accounts Payable Cleared Check -22.50 10/21/2021 10/31/2021 28651 El Paso Electric Accounts Payable Cleared Check -15.76 10/21/2021 10/31/2021 28652 El Paso Electric Accounts Payable Cleared Check -1,003.78 10/21/2021 10/31/2021 28653 El Paso Electric Accounts Payable Cleared Check -458.11 10/21/2021 10/31/2021 28655 El Paso Electric Accounts Payable Cleared Check -70.84
10/21/2021 10/31/2021 28647 El Paso Electric Accounts Payable Cleared Check -61.51 10/21/2021 10/31/2021 28648 El Paso Electric Accounts Payable Cleared Check -15.76 10/21/2021 10/31/2021 28649 El Paso Electric Accounts Payable Cleared Check -653.93 10/21/2021 10/31/2021 28650 El Paso Electric Accounts Payable Cleared Check -22.50 10/21/2021 10/31/2021 28651 El Paso Electric Accounts Payable Cleared Check -15.76 10/21/2021 10/31/2021 28652 El Paso Electric Accounts Payable Cleared Check -15.76 10/21/2021 10/31/2021 28653 El Paso Electric Accounts Payable Cleared Check -1,003.78 10/21/2021 10/31/2021 28654 El Paso Electric Accounts Payable Cleared Check -458.11 10/21/2021 10/31/2021 28655 El Paso Electric A
10/21/2021 10/31/2021 28648 El Paso Electric Accounts Payable Cleared Check -15.76 10/21/2021 10/31/2021 28649 El Paso Electric Accounts Payable Cleared Check -653.93 10/21/2021 10/31/2021 28650 El Paso Electric Accounts Payable Cleared Check -22.50 10/21/2021 10/31/2021 28651 El Paso Electric Accounts Payable Cleared Check -15.76 10/21/2021 10/31/2021 28652 El Paso Electric Accounts Payable Cleared Check -15.76 10/21/2021 10/31/2021 28653 El Paso Electric Accounts Payable Cleared Check -1,003.78 10/21/2021 10/31/2021 28654 El Paso Electric Accounts Payable Cleared Check -458.11 10/21/2021 10/31/2021 28655 El Paso Electric Accounts Payable Cleared Check -458.11
10/21/2021 10/31/2021 28649 El Paso Electric Accounts Payable Cleared Check -653.93 10/21/2021 10/31/2021 28650 El Paso Electric Accounts Payable Cleared Check -22.50 10/21/2021 10/31/2021 28651 El Paso Electric Accounts Payable Cleared Check -15.76 10/21/2021 10/31/2021 28652 El Paso Electric Accounts Payable Cleared Check -15.76 10/21/2021 10/31/2021 28653 El Paso Electric Accounts Payable Cleared Check -1,003.78 10/21/2021 10/31/2021 28654 El Paso Electric Accounts Payable Cleared Check -458.11 10/21/2021 10/31/2021 28655 El Paso Electric Accounts Payable Cleared Check -70.84
10/21/2021 10/31/2021 28650 El Paso Electric Accounts Payable Cleared Check -22.50 10/21/2021 10/31/2021 28651 El Paso Electric Accounts Payable Cleared Check -15.76 10/21/2021 10/31/2021 28652 El Paso Electric Accounts Payable Cleared Check -15.76 10/21/2021 10/31/2021 28653 El Paso Electric Accounts Payable Cleared Check -1,003.78 10/21/2021 10/31/2021 28654 El Paso Electric Accounts Payable Cleared Check -458.11 10/21/2021 10/31/2021 28655 El Paso Electric Accounts Payable Cleared Check -70.84
10/21/2021 10/31/2021 28651 El Paso Electric Accounts Payable Cleared Check -15.76 10/21/2021 10/31/2021 28652 El Paso Electric Accounts Payable Cleared Check -15.76 10/21/2021 10/31/2021 28653 El Paso Electric Accounts Payable Cleared Check -1,003.78 10/21/2021 10/31/2021 28654 El Paso Electric Accounts Payable Cleared Check -458.11 10/21/2021 10/31/2021 28655 El Paso Electric Accounts Payable Cleared Check -70.84
10/21/2021 10/31/2021 28652 El Paso Electric Accounts Payable Cleared Check -15.76 10/21/2021 10/31/2021 28653 El Paso Electric Accounts Payable Cleared Check -1,003.78 10/21/2021 10/31/2021 28654 El Paso Electric Accounts Payable Cleared Check -458.11 10/21/2021 10/31/2021 28655 El Paso Electric Accounts Payable Cleared Check -70.84
10/21/2021 10/31/2021 28653 El Paso Electric Accounts Payable Cleared Check -1,003.78 10/21/2021 10/31/2021 28654 El Paso Electric Accounts Payable Cleared Check -458.11 10/21/2021 10/31/2021 28655 El Paso Electric Accounts Payable Cleared Check -70.84
10/21/2021 10/31/2021 28654 El Paso Electric Accounts Payable Cleared Check -458.11 10/21/2021 10/31/2021 28655 El Paso Electric Accounts Payable Cleared Check -70.84
10/21/2021 10/31/2021 28655 El Paso Electric Accounts Payable Cleared Check -70.84
•
10/21/2021 10/31/2021 28656 El Paso Electric Accounts Payable Cleared Check -2.986.77
2,7,7
10/21/2021 10/31/2021 28657 El Paso Electric Accounts Payable Cleared Check -386.87
10/21/2021 10/31/2021 <u>28658</u> El Paso Electric Accounts Payable Cleared Check -754.23
10/21/2021 10/31/2021 <u>28659</u> El Paso Electric Accounts Payable Cleared Check -2,199.99
10/21/2021 10/31/2021 <u>28660</u> El Paso Electric Accounts Payable Cleared Check -15.76
10/21/2021 10/31/2021 <u>28661</u> El Paso Electric Accounts Payable Cleared Check -55.95
10/21/2021 10/31/2021 <u>28662</u> El Paso Electric Accounts Payable Cleared Check -22.50
10/21/2021 10/31/2021 <u>28663</u> El Paso Electric Accounts Payable Cleared Check -151.44
10/21/2021 10/31/2021 <u>28664</u> El Paso Electric Accounts Payable Cleared Check -4,563.48
10/21/2021 10/31/2021 <u>28665</u> El Paso Electric Accounts Payable Cleared Check -262.27
10/21/2021 10/31/2021 <u>28666</u> El Paso Electric Accounts Payable Cleared Check -197.18
10/21/2021 10/31/2021 <u>28667</u> El Paso Electric Accounts Payable Cleared Check -15.76
10/21/2021 10/31/2021 <u>28668</u> El Paso Electric Accounts Payable Cleared Check -1,680.59
10/21/2021 10/31/2021 <u>28669</u> El Paso Electric Accounts Payable Cleared Check -3,179.47
10/21/2021 10/31/2021 <u>28670</u> El Paso Electric Accounts Payable Cleared Check -371.95
10/21/2021 10/31/2021 <u>28671</u> El Paso Electric Accounts Payable Cleared Check -18.10
10/21/2021 10/31/2021 <u>28672</u> HOMESERVE USA CORP Accounts Payable Cleared Check -10,135.65
10/21/2021 10/31/2021 28673 Internal Revenue Service Accounts Payable Cleared Check -10,479.90
10/21/2021 10/31/2021 <u>28674</u> Kosh Solutions, LLC Accounts Payable Cleared Check -2,275.41
10/21/2021 28675 M AND J TRUCKING INCORPRATED Accounts Payable Outstanding Check -1,944.50
10/21/2021 28676 Maddox Plumbing. IC Accounts Payable Outstanding Check -127.02

11/30/2021 9:23:22 AM Page 2 of 6

Issued	Cleared						
Date	Date	Number	Description	Module	Status	Туре	Amount
10/21/2021	10/31/2021	28677	Maverick Drilling, Inc	Accounts Payable	Cleared	Check	-4,270.00
10/21/2021	10/31/2021	28678	MEGAHURTZ COMPUTER CONSULTING, INC.	Accounts Payable	Cleared	Check	-54.16
10/21/2021	10/31/2021	28679	Natural Gas Processing Co., and its divisions	Accounts Payable	Cleared	Check	-15.02
10/21/2021	10/31/2021	<u>28680</u>	Natural Gas Processing Co., and its divisions	Accounts Payable	Cleared	Check	-20.92
10/21/2021	10/31/2021	<u>28681</u>	Natural Gas Processing Co., and its divisions	Accounts Payable	Cleared	Check	-23.04
10/21/2021	10/31/2021	28682	Natural Gas Processing Co., and its divisions	Accounts Payable	Cleared	Check	-20.92
10/21/2021	10/31/2021	28683	Natural Gas Processing Co., and its divisions	Accounts Payable	Cleared	Check	-20.92
10/21/2021	10/31/2021	28684	Natural Gas Processing Co., and its divisions	Accounts Payable	Cleared	Check	-23.74
10/21/2021	10/31/2021	<u>28685</u>	New Mexico Child Support Enforcement Division	Accounts Payable	Cleared	Check	-142.62
10/21/2021	10/31/2021	<u>28686</u>	New Mexico Child Support Enforcement Division	Accounts Payable	Cleared	Check	-35.11
10/21/2021	10/31/2021	28687	New Mexico Environment Department	Accounts Payable	Cleared	Check	-127,163.55
10/21/2021	10/31/2021	28688	New Mexico Mutual Casualty Company	Accounts Payable	Cleared	Check	-1,296.00
10/21/2021		28689	New Mexico Rural Water Association	Accounts Payable	Outstanding	Check	-6,925.00
10/21/2021	10/31/2021	<u>28690</u>	New Mexico State Tax & Revenue	Accounts Payable	Cleared	Check	-133.63
10/21/2021	10/31/2021	<u>28691</u>	New Mexico State Tax & Revenue	Accounts Payable	Cleared	Check	-413.05
10/21/2021	10/31/2021	28692	New Mexico State Tax & Revenue	Accounts Payable	Cleared	Check	-1,531.04
10/21/2021	10/31/2021	28693	OpenEdge	Accounts Payable	Cleared	Check	-498.50
10/21/2021	10/31/2021	28694	OpenEdge	Accounts Payable	Cleared	Check	-4,182.61
10/21/2021	10/31/2021	28695	Pitney Bowes Global Financial Services LLC	Accounts Payable	Cleared	Check	-604.50
10/21/2021	10/31/2021	28696	Pitney Bowes Global Financial Services LLC	Accounts Payable	Cleared	Check	-242.14
10/21/2021	10/31/2021	28697	Shine 4 Ever Commercial Services, LLC	Accounts Payable	Cleared	Check	-649.88
10/21/2021	10/31/2021	28698	South Central Solid Waste	Accounts Payable	Cleared	Check	-483.42
10/21/2021	10/31/2021	28699	South Central Solid Waste	Accounts Payable	Cleared	Check	-259.56
10/21/2021	10/31/2021	28700	South Central Solid Waste	Accounts Payable	Cleared	Check	-1,371.69
10/21/2021	10/31/2021	<u>28701</u>	Southwest Disposal	Accounts Payable	Cleared	Check	-276.23
10/21/2021	10/31/2021	28702	Southwest Disposal	Accounts Payable	Cleared	Check	-158.79
10/21/2021	10/31/2021	28703	State of New Mexico	Accounts Payable	Cleared	Check	-9,005.53
10/21/2021	10/31/2021	28704	Tyler Technologies, Inc	Accounts Payable	Cleared	Check	-359.00
10/21/2021	10/31/2021	<u>28705</u>	Tyler Technologies, Inc	Accounts Payable	Cleared	Check	-4,051.25
10/21/2021	10/31/2021	<u>28706</u>	United Healthcare	Accounts Payable	Cleared	Check	-16,577.24
10/21/2021	10/31/2021	28707	UNUM	Accounts Payable	Cleared	Check	-993.63
10/21/2021	10/31/2021	28708	USDA-RUS	Accounts Payable	Cleared	Check	-2,693.00
10/21/2021	10/31/2021	28709	USDA-RUS	Accounts Payable	Cleared	Check	-2,958.00
10/21/2021	10/31/2021	<u>28710</u>	USDA-RUS	Accounts Payable	Cleared	Check	-7,291.00
10/21/2021	10/31/2021	<u>28711</u>	USDA-RUS	Accounts Payable	Cleared	Check	-2,376.00
10/21/2021	10/31/2021	<u>28712</u>	VallI Information Systems, Inc	Accounts Payable	Cleared	Check	-3,383.46
10/21/2021	10/31/2021	28713	Verizon Wireless	Accounts Payable	Cleared	Check	-586.61
10/21/2021	10/31/2021	<u>28714</u>	VISION SERVICE PLAN	Accounts Payable	Cleared	Check	-210.35
10/21/2021	10/31/2021	<u>28715</u>	Wells Fargo Bank	Accounts Payable	Cleared	Check	-517.22
10/21/2021	10/31/2021	<u>28716</u>	Wells Fargo Bank	Accounts Payable	Cleared	Check	-1,773.52
10/21/2021	10/31/2021	28717	Western PA Properties, LLC	Accounts Payable	Cleared	Check	-8,400.00
10/21/2021	10/31/2021	28718	WEX Fleet Universal	Accounts Payable	Cleared	Check	-2,625.04
10/21/2021		<u>28719</u>	RAMONA SAENZ	Utility Billing	Outstanding	Check	-21.28

11/30/2021 9:23:22 AM Page 3 of 6

Issued	Cleared						
Date	Date	Number	Description	Module	Status	Туре	Amount
10/21/2021		<u>28720</u>	ROGER NORIEGA	Utility Billing	Outstanding	Check	-69.51
10/21/2021		<u>28721</u>	DANIEL J FLORES	Utility Billing	Outstanding	Check	-51.57
10/21/2021		<u>28722</u>	DWAYNE GILBERT	Utility Billing	Outstanding	Check	-48.16
10/21/2021		<u>28723</u>	CHRISTINA VAQUERA	Utility Billing	Outstanding	Check	-69.30
10/29/2021		<u>28724</u>	Advanced Chemical Transport, INC	Accounts Payable	Outstanding	Check	-1,514.78
10/29/2021		<u>28725</u>	American Document Services	Accounts Payable	Outstanding	Check	-207.17
10/29/2021		<u>28726</u>	Celina M Apodaca	Accounts Payable	Outstanding	Check	-54.16
10/29/2021		<u>28727</u>	Celina M Apodaca	Accounts Payable	Outstanding	Check	-141.89
10/29/2021		<u>28728</u>	Core & Main LP	Accounts Payable	Outstanding	Check	-359.81
10/29/2021		<u>28729</u>	Core & Main LP	Accounts Payable	Outstanding	Check	-5,524.31
10/29/2021		<u>28730</u>	Cross Town Construction & Trucking, LLC	Accounts Payable	Outstanding	Check	-3,522.75
10/29/2021		<u>28731</u>	Dona Ana County	Accounts Payable	Outstanding	Check	-1,900.00
10/29/2021		<u>28732</u>	DPC Industries, Inc.	Accounts Payable	Outstanding	Check	-1,009.88
10/29/2021	10/31/2021	<u>28733</u>	Internal Revenue Service	Accounts Payable	Cleared	Check	-9,806.14
10/29/2021	10/31/2021	<u>28734</u>	Internal Revenue Service	Accounts Payable	Cleared	Check	-554.78
10/29/2021	10/31/2021	<u>28735</u>	Internal Revenue Service	Accounts Payable	Cleared	Check	-0.51
10/29/2021	10/31/2021	<u>28736</u>	Internal Revenue Service	Accounts Payable	Cleared	Check	-58.16
10/29/2021		<u>28737</u>	MORSCO Supply, LLC	Accounts Payable	Outstanding	Check	-631.00
10/29/2021		<u>28738</u>	New Mexico Child Support Enforcement Division	Accounts Payable	Outstanding	Check	-35.11
10/29/2021		<u>28739</u>	New Mexico Child Support Enforcement Division	Accounts Payable	Outstanding	Check	-142.62
10/29/2021		<u>28740</u>	Shine 4 Ever Commercial Services, LLC	Accounts Payable	Outstanding	Check	-433.25
10/29/2021		<u>28741</u>	Sisbarro	Accounts Payable	Outstanding	Check	-842.83
10/29/2021		28742	State of New Mexico	Accounts Payable	Outstanding	Check	-760.00
10/29/2021		<u>28743</u>	State of New Mexico	Accounts Payable	Outstanding	Check	-8,857.25
10/29/2021		<u>28744</u>	WATSON SMITH. LLC	Accounts Payable	Outstanding	Check	-850.79
10/29/2021		<u>28745</u>	WATSON SMITH. LLC	Accounts Payable	Outstanding	Check	-183.59
10/29/2021		<u>28746</u>	WATSON SMITH. LLC	Accounts Payable	Outstanding	Check	-221.50
10/29/2021		<u>28747</u>	WATSON SMITH. LLC	Accounts Payable	Outstanding	Check	-199.84
10/29/2021	10/31/2021	<u>28748</u>	Wells Fargo Bank	Accounts Payable	Cleared	Check	-4,306.46
10/29/2021		<u>28749</u>	William Curb	Accounts Payable	Outstanding	Check	-1,299.75
10/31/2021	10/31/2021	<u>28750</u>	FLEETMATICS USA LLC	Accounts Payable	Cleared	Check	-689.61
10/31/2021		<u>28751</u>	New Mexico State Tax & Revenue	Accounts Payable	Outstanding	Check	-2,621.31
10/31/2021		<u>28752</u>	New Mexico State Tax & Revenue	Accounts Payable	Outstanding	Check	-31,922.03
						Check Total: (148)	-424,121.05
EFT							
10/08/2021	10/31/2021	EFT00017FY22	Payroll EFT	Payroll	Cleared	EFT	-11,734.41
10/08/2021	10/31/2021	EFT00018FY22	Payroll EFT	Payroll	Cleared	EFT	-19,413.79
10/21/2021	10/31/2021	646	At Your Service, Inc.	Accounts Payable	Cleared	EFT	-62.28
10/21/2021	10/31/2021	647	New Mexico Finance Authority	Accounts Payable	Cleared	EFT	-11,779.92
10/21/2021	10/31/2021	648	New Mexico Finance Authority	Accounts Payable	Cleared	EFT	-7,925.04
10/21/2021	10/31/2021	649	New Mexico Finance Authority	Accounts Payable	Cleared	EFT	-10,437.75
10/25/2021	10/31/2021	EFT00019FY22	Payroll EFT	Payroll	Cleared	EFT	-11,735.89

11/30/2021 9:23:22 AM

Issued	Cleared						
Date	Date	Number	Description	Module	Status	Туре	Amount
10/25/2021	10/31/2021	EFT00020FY22	Payroll EFT	Payroll	Cleared	EFT	-17,498.54
10/25/2021	10/31/2021	EFT00021FY22	Payroll EFT	Payroll	Cleared	EFT	-1,449.77
10/26/2021	10/31/2021	EFT00022FY22	Payroll EFT	Payroll	Cleared	EFT	-350.92
10/26/2021	10/31/2021	EFT00023FY22	Payroll EFT	Payroll	Cleared	EFT	-3.54
						EFT Total: (11)	-92,391.85
						Bank Account Total: (162)	-517,067.68
						Report Total: (162)	-517,067.68

11/30/2021 9:23:22 AM Page 5 of 6



Group Summary



For Fiscal: FY 2021 - 2022 Period Ending: 10/31/2021

StateRpt	Original Total Budget	Current Total Budget	Period Activity	Fiscal Activity	Variance Favorable (Unfavorable)	Percent Remaining
Fund: 100 - General Operating Fund						
Revenue						
400 - Water Sales	4,230,000.00	4,230,000.00	400,516.68	1,636,746.34	-2,593,253.66	61.31 %
405 - Wastewater Sales	815,000.00	815,000.00	67,553.62	271,721.62	-543,278.38	66.66 %
410 - Connection/Reconnection Charges	130,000.00	130,000.00	9,805.00	41,157.34	-88,842.66	68.34 %
420 - Water New Connections & Service Fees	1,530,000.00	1,530,000.00	142,978.17	536,542.48	-993,457.52	64.93 %
425 - Wastewater New Connections & Service Fees	400,000.00	400,000.00	45,272.13	124,319.98	-275,680.02	68.92 %
430 - Water Late Fees & Penalties	75,000.00	75,000.00	4,750.76	30,484.19	-44,515.81	59.35 %
435 - Wastewater Late Fees & Penalties	12,000.00	12,000.00	1,267.45	3,642.36	-8,357.64	69.65 %
440 - Taxes	25,000.00	25,000.00	1,900.12	8,423.57	-16,576.43	66.31 %
450 - Other Operating Revenue	69,075.00	69,075.00	3,730.81	23,772.52	-45,302.48	65.58 %
Revenue Total:	7,286,075.00	7,286,075.00	677,774.74	2,676,810.40	-4,609,264.60	63.26 %
Expense						
500 - Salaries	1,332,500.00	1,332,500.00	90,366.03	415,042.04	917,457.96	68.85 %
501 - Emlployee Benefits	527,300.00	527,300.00	32,513.05	159,602.27	367,697.73	69.73 %
505 - Electricity	327,000.00	327,000.00	23,234.03	111,526.32	215,473.68	65.89 %
515 - Other Utilities - Gas, Water, Sewer, Telephone	61,000.00	61,000.00	5,897.53	19.774.17	41,225.83	67.58 %
520 - System Parts & Supplies	709,500.00	709,500.00	28,199.49	138,325.75	571,174.25	80.50 %
525 - System Repairs and Maintenance	475,000.00	475,000.00	7,900.70	110,172.35	364,827.65	76.81 %
530 - Vehicles Expenses	46,000.00	46,000.00	4,113.34	14,706.02	31,293.98	68.03 %
535 - Office and Administrative Expenses	167,650.00	167,650.00	8,346.64	25,896.92	141,753.08	84.55 %
540 - Professional Services - Accounting, Engineering, L	321,500.00	321,500.00	14,557.20	64,456.77	257,043.23	79.95 %
545 - Insurance	60,000.00	60,000.00	0.00	0.00	60,000.00	100.00 %
550 - Due, Fees, Permits and Licenses	194,600.00	194,600.00	11,218.20	37,815.14	156,784.86	80.57 %
555 - Taxes - Gross Receipts Tax, Conservation Fee	375,000.00	375,000.00	33,999.75	134,587.07	240,412.93	64.11 %
560 - Training	33,000.00	33,000.00	768.92	19,865.28	13,134.72	39.80 %
590 - Miscellaneous	278,050.00	278,050.00	11,734.98	45,055.54	232,994.46	83.80 %
598 - Debt Payment - Principlal	856,000.00	856,000.00	116,058.96	285,941.40	570,058.60	66.60 %
599 - Debt Payments - Interest	460,000.00	460,000.00	56,565.30	149,849.28	310,150.72	67.42 %
750 - Water Rights Expense	300,000.00	300,000.00	0.00	0.00	300,000.00	100.00 %
Expense Total:	6,524,100.00	6,524,100.00	445,474.12	1,732,616.32	4,791,483.68	73.44 %
Fund: 100 - General Operating Fund Surplus (Deficit):	761,975.00	761,975.00	232,300.62	944,194.08	182,219.08	-23.91 %
	702,373.00	701,373.00	232,300.02	344,134.00	102,213.00	23.31 /0
Fund: 200 - Grant/Loan Fund Revenue						
600 - Grant Revenue	12,211,000.00	12,211,000.00	0.00	0.00	-12,211,000.00	100.00 %
Revenue Total:	12,211,000.00	12,211,000.00	0.00	0.00	-12,211,000.00	100.00 %
Evnança						
Expense 650 - Grant Expense	11,200,000.00	11,200,000.00	55 670 56	271,285.06	10 029 714 04	97.58 %
Expense Total:	11,200,000.00	11,200,000.00	55,670.56 55,670.56	271,285.06	10,928,714.94 10,928,714.94	97.58 %
· -						
Fund: 200 - Grant/Loan Fund Surplus (Deficit):	1,011,000.00	1,011,000.00	-55,670.56	-271,285.06	-1,282,285.06	126.83 %
Fund: 900 - Restricted Reserve Fund						
Revenue 450 - Other Operating Revenue	4,500.00	4,500.00	0.00	0.00	-4,500.00	100.00 %
Revenue Total:	· · · · · · · · · · · · · · · · · · ·	4,500.00	0.00	0.00	-4,500.00 - 4,500.00	100.00 %
	4,500.00	4,500.00	0.00	0.00	-4,500.00	100.00 %
Expense						
650 - Grant Expense	1,295,000.00	1,295,000.00	0.00	0.00	1,295,000.00	100.00 %
740 - Capital Purchases	410,000.00	410,000.00	0.00	12,239.31	397,760.69	97.01 %

11/30/2021 9:23:48 AM Page 1 of 3

For Fiscal: FY 2021 - 2022 Period Ending: 10/31/2021

StateRpt		Original Total Budget	Current Total Budget	Period Activity	Fiscal Activity	Variance Favorable (Unfavorable)	Percent Remaining
	Expense Total:	1,705,000.00	1,705,000.00	0.00	12,239.31	1,692,760.69	99.28 %
	Fund: 900 - Restricted Reserve Fund Surplus (Deficit):	-1,700,500.00	-1,700,500.00	0.00	-12,239.31	1,688,260.69	99.28 %
	Report Surplus (Deficit):	72,475.00	72,475.00	176,630.06	660,669.71	588,194.71	-811.58 %

11/30/2021 9:23:48 AM Page 2 of 3

Fund Summary

Fund	Original Total Budget	Current Total Budget	Period Activity	Fiscal Activity	Variance Favorable (Unfavorable)
100 - General Operating Fund	761,975.00	761,975.00	232,300.62	944,194.08	182,219.08
200 - Grant/Loan Fund	1,011,000.00	1,011,000.00	-55,670.56	-271,285.06	-1,282,285.06
900 - Restricted Reserve Fund	-1,700,500.00	-1,700,500.00	0.00	-12,239.31	1,688,260.69
Report Surplus (Deficit):	72,475.00	72,475.00	176,630.06	660,669.71	588,194.71

11/30/2021 9:23:48 AM Page 3 of 3





		Prior Year Balance	Current Year Balance	Variance Favorable / (Unfavorable)
Fund: 100 - General Operating Fund				
Assets				
ReportOnly1: 10 - Current Assets				
100 - Cash & Cash Equivalents		2,252,918.86	2,904,939.06	652,020.20
105 - Due From Other Governm	ents	0.00	0.00	0.00
110 - Accounts Receivable		0.00	0.00	0.00
120 - Fund Transfers		11,481.19	292,166.13	280,684.94
130 - Inventories		535,363.16	536,551.24	1,188.08
140 - Prepaid Expenses		0.00	0.00	0.00
145 - Refundable Deposits		0.00	0.00	0.00
146 - Restricted Cash		184,249.40	184,255.61	6.21
147 - Restricted Investments		0.00	0.00	0.00
	Total ReportOnly1 10 - Current Assets:	2,984,012.61	3,917,912.04	933,899.43
ReportOnly1: 15 - Long-term Assets				
		0.00	0.00	0.00
150 - Capital Assets, Net	_	0.00	0.00	0.00
	Total ReportOnly1 15 - Long-term Assets:	0.00	0.00	0.00
	Total Assets:	2,984,012.61	3,917,912.04	933,899.43
1 to 1 than .	-			
Liability				
ReportOnly1: 10 - Current Assets		0.00	0.00	0.00
105 - Due From Other Governm	ents	0.00	0.00	0.00
130 - Inventories	Total Banaut Oulut 10 Courset Assats	0.00	-14,844.38	14,844.38
	Total ReportOnly1 10 - Current Assets:	0.00	-14,844.38	14,844.38
ReportOnly1: 20 - Short-term Liabili	ties			
200 - Accounts Payable		-1,059.58	-14,842.35	13,782.77
210 - Due to Other Goverments		0.00	0.00	0.00
214 - Accrued Payroll		970.94	19,303.44	-18,332.50
222 - Customer Deposits	_	0.00	0.00	0.00
•	Total ReportOnly1 20 - Short-term Liabilities:	-88.64	4,461.09	-4,549.73
ReportOnly1: 25 - Long-term Liabilit	ties			
250 - Compensated Absences		0.00	0.00	0.00
251 - Long-term Debt	_	0.00	0.00	0.00
	Total ReportOnly1 25 - Long-term Liabilities:	0.00	0.00	0.00
	Total Liability:	-88.64	-10,383.29	10,294.65
Equity				
ReportOnly1: 15 - Long-term Assets		00.550.05	00.000.00	0.00
150 - Capital Assets, Net		99,669.86	99,669.86	0.00
	Total ReportOnly1 15 - Long-term Assets:	99,669.86	99,669.86	0.00
ReportOnly1: 30 - Net Assets				
300 - Net Assets	<u></u>	957,647.39	2,884,431.39	0.00
	Total ReportOnly1 30 - Net Assets:	957,647.39	2,884,431.39	0.00
	Total Beginning Equity:	1,057,317.25	2,984,101.25	0.00
Total Revenue		6,934,736.65	2,676,810.40	-4,257,926.25
Total Expense		5,021,737.82	1,732,616.32	3,289,121.50
Revenues Over/(Under) Expenses	_	1,912,998.83	944,194.08	-968,804.75
	Total Equity and Current Surplus (Deficit):	2,970,316.08	3,928,295.33	957,979.25
Total L	iabilities, Equity and Current Surplus (Deficit):	2,970,227.44	3,917,912.04	947,684.60

11/30/2021 9:23:33 AM Page 1 of 3

Balance Sheet As Of 10/31/2021

	Prior Year Balance	Current Year Balance	Variance Favorable / (Unfavorable)
Fund: 200 - Grant/Loan Fund			
Assets			
ReportOnly1: 10 - Current Assets			
100 - Cash & Cash Equivalents	0.00	0.00	0.00
105 - Due From Other Governments	0.00	0.00	0.00
120 - Fund Transfers	0.00	-271,285.06	-271,285.06
146 - Restricted Cash	0.00	0.00	0.00
Total ReportOnly1 10 - Current Assets:	0.00	-271,285.06	-271,285.06
ReportOnly1: 15 - Long-term Assets			
150 - Capital Assets, Net	0.00	0.00	0.00
Total ReportOnly1 15 - Long-term Assets:	0.00	0.00	0.00
Total Assets:	0.00	-271,285.06	-271,285.06
Liability			
ReportOnly1: 20 - Short-term Liabilities			
200 - Accounts Payable	0.00	0.00	0.00
Total ReportOnly1 20 - Short-term Liabilities:	0.00	0.00	0.00
ReportOnly1: 25 - Long-term Liabilities			
251 - Long-term Debt	0.00	0.00	0.00
Total ReportOnly1 25 - Long-term Liabilities:	0.00	0.00	0.00
Total Liability:	0.00	0.00	0.00
· · · · · · · · · · · · · · · · · · ·			
Equity			
ReportOnly1: 30 - Net Assets			
300 - Net Assets	0.00	0.00	0.00
Total ReportOnly1 30 - Net Assets:	0.00	0.00	0.00
Total Beginning Equity:	0.00	0.00	0.00
Total Revenue	3,246,046.68	0.00	-3,246,046.68
Total Expense	3,146,420.35	271,285.06	2,875,135.29
Revenues Over/(Under) Expenses	99,626.33	-271,285.06	-370,911.39
Total Equity and Current Surplus (Deficit):	99,626.33	-271,285.06	-370,911.39
Total Liabilities, Equity and Current Surplus (Deficit):	99,626.33	-271,285.06	-370,911.39

11/30/2021 9:23:33 AM Page 2 of 3

Balance Sheet As Of 10/31/2021

	Prior Year Balance	Current Year Balance	Variance Favorable / (Unfavorable)
Fund: 900 - Restricted Reserve Fund			
Assets			
ReportOnly1: 10 - Current Assets			
100 - Cash & Cash Equivalents	0.00	0.00	0.00
110 - Accounts Receivable	0.00	0.00	0.00
120 - Fund Transfers	-11,481.19	-20,881.07	-9,399.88
146 - Restricted Cash	0.00	0.00	0.00
147 - Restricted Investments	1,700,043.31	1,697,203.88	-2,839.43
Total ReportOnly1 10 - Current Assets:	1,688,562.12	1,676,322.81	-12,239.31
Total Assets:	1,688,562.12	1,676,322.81	-12,239.31
Liability			
ReportOnly1: 20 - Short-term Liabilities			
200 - Accounts Payable	0.00	0.00	0.00
Total ReportOnly1 20 - Short-term Liabilities:	0.00	0.00	0.00
Total Liability:	0.00	0.00	0.00
Equity			
ReportOnly1: 30 - Net Assets			
300 - Net Assets	1,706,841.02	1,688,562.12	0.00
Total ReportOnly1 30 - Net Assets:	1,706,841.02	1,688,562.12	0.00
Total Beginning Equity:	1,706,841.02	1,688,562.12	0.00
Total Revenue	0.00	0.00	0.00
Total Expense	82,280.33	12,239.31	70,041.02
Revenues Over/(Under) Expenses	-82,280.33	-12,239.31	70,041.02
Total Equity and Current Surplus (Deficit):	1,624,560.69	1,676,322.81	51,762.12
Total Liabilities, Equity and Current Surplus (Deficit):	1,624,560.69	1,676,322.81	51,762.12

11/30/2021 9:23:33 AM Page 3 of 3

Income Statement





Group Summary
For Fiscal: FY 2021 - 2022 Period Ending: 10/31/2021

Forthers	Original	Current	NATO Activity	VTD Activity	Budget
FedRpt2	Total Budget	Total Budget	MTD Activity	YTD Activity	Remaining
Fund: 100 - General Operating Fund					
Revenue					
400 - Water Sales	4,845,000.00	4,845,000.00	464,100.80	1,878,855.57	2,966,144.43
401 - Wastewater Sales	800,000.00	800,000.00	67,553.62	268,284.97	531,715.03
405 - Pntly/Disconnects	277,000.00	277,000.00	19,523.16	96,617.88	180,382.12
410 - Installations	1,260,000.00	1,260,000.00	120,064.20	396,950.24	863,049.76
430 - Miscellaneous	79,075.00	79,075.00	6,133.03	33,482.17	45,592.83
700 - Investment / Interest	25,000.00	25,000.00	399.93	2,619.57	22,380.43
Revenue Total:	7,286,075.00	7,286,075.00	677,774.74	2,676,810.40	4,609,264.60
Expense					
500 - Salaries/Benefits	1,835,300.00	1,835,300.00	121,583.08	566,634.65	1,268,665.35
510 - Tax / Insurance	430,000.00	430,000.00	33,218.03	133,005.34	296,994.66
515 - Utilities/Fuel/Oil	417,500.00	417,500.00	31,756.60	140,969.01	276,530.99
520 - Supplies/Expense	1,530,800.00	1,530,800.00	51,171.65	309,701.12	1,221,098.88
525 - Debt Services	856,000.00	856,000.00	116,058.96	285,941.40	570,058.60
530 - Interest	460,000.00	460,000.00	56,565.30	149,849.28	310,150.72
540 - Dues, Fees, permits, and licenses	75,000.00	75,000.00	0.00	0.00	75,000.00
570 - Office and administrative expense	138,500.00	138,500.00	10,135.65	40,315.20	98,184.80
580 - Professional fees	326,000.00	326,000.00	14,557.20	65,114.23	260,885.77
620 - Other operating expenses	155,000.00	155,000.00	10,427.65	41,086.09	113,913.91
640 - Capital expenditues	300,000.00	300,000.00	0.00	0.00	300,000.00
Expense Total:	6,524,100.00	6,524,100.00	445,474.12	1,732,616.32	4,791,483.68
Fund: 100 - General Operating Fund Surplus (Deficit):	761,975.00	761,975.00	232,300.62	944,194.08	-182,219.08
	701,373.00	701,575.00	232,300.02	344,234.00	102,213.00
Fund: 200 - Grant/Loan Fund					
Revenue					
650 - Grant/Loan Revenue	12,211,000.00	12,211,000.00	0.00	0.00	12,211,000.00
Revenue Total:	12,211,000.00	12,211,000.00	0.00	0.00	12,211,000.00
Expense					
660 - Grant/Loan Expense	11,200,000.00	11,200,000.00	55,670.56	271,285.06	10,928,714.94
Expense Total:	11,200,000.00	11,200,000.00	55,670.56	271,285.06	10,928,714.94
Fund: 200 - Grant/Loan Fund Surplus (Deficit):	1,011,000.00	1,011,000.00	-55,670.56	-271,285.06	1,282,285.06
Fund: 900 - Restricted Reserve Fund	, ,	, ,	•	•	
Revenue					
415 - Miscellaneous	4,500.00	4,500.00	0.00	0.00	4,500.00
Revenue Total:	4,500.00	4,500.00	0.00	0.00	4,500.00
Expense					
520 - Supplies/Expense	410,000.00	410,000.00	0.00	12,239.31	397,760.69
660 - Grant/Loan Expense	1,295,000.00	1,295,000.00	0.00	0.00	1,295,000.00
Expense Total:	1,705,000.00	1,705,000.00	0.00	12,239.31	1,692,760.69
Fund: 900 - Restricted Reserve Fund Surplus (Deficit):	-1,700,500.00	-1,700,500.00	0.00	-12,239.31	-1,688,260.69
				· · · · · · · · · · · · · · · · · · ·	-1,000,200.09
Total Surplus (Deficit):	72,475.00	72,475.00	176,630.06	660,669.71	

11/30/2021 9:24:00 AM Page 1 of 2

For Fiscal: FY 2021 - 2022 Period Ending: 10/31/2021

Fund Summary

	Original	Current			Budget
Fund	Total Budget	Total Budget	MTD Activity	YTD Activity	Remaining
100 - General Operating Fund	761,975.00	761,975.00	232,300.62	944,194.08	-182,219.08
200 - Grant/Loan Fund	1,011,000.00	1,011,000.00	-55,670.56	-271,285.06	1,282,285.06
900 - Restricted Reserve Fund	-1,700,500.00	-1,700,500.00	0.00	-12,239.31	-1,688,260.69
Total Surplus (Deficit):	72,475.00	72,475.00	176,630.06	660,669.71	

11/30/2021 9:24:00 AM Page 2 of 2



Bank Transaction Report

Transaction Detail

Issued Date Range: 11/01/2021 - 11/30/2021

Cleared Date Range: -

Issued Date	Cleared Date	Normalian	Paradation	aa dala	Chahara	T	.					
		Number	Description	Module	Status	Туре	Amount					
Bank Account: Operating Account Check												
11/29/2021		28753	ROBERT NORRIS	Utility Billing	Outstanding	Check	-4.58					
11/29/2021		<u>28753</u> <u>28754</u>	KEVIN WILHELM	Utility Billing	Outstanding	Check	-78.20					
11/29/2021		28755	ELIZABETH C. DURAN	Utility Billing	Outstanding	Check	-0.29					
11/29/2021		28756	MARIA MARQUEZ	Utility Billing	Outstanding	Check	-26.37					
11/29/2021		28757	NICOLE TAHUAHUA CARPIO	Utility Billing	Outstanding	Check	-41.75					
11/29/2021		<u>28758</u>	CANDELARIA MONTELONGO	Utility Billing	Outstanding	Check	-49.25					
11/29/2021		<u>28759</u>	NORMA PEREA	Utility Billing	Outstanding	Check	-22.95					
11/29/2021		28760	SHAWNA ADAMS	Utility Billing	Outstanding	Check	-57.87					
11/29/2021		28761	PAUL DE LA O	Utility Billing	Outstanding	Check	-45.56					
11/29/2021		28762	DORIS OBRIEN ESDERS	Utility Billing	Outstanding	Check	-87.02					
11/29/2021		<u>28762</u>	R T D HARDWARE	Utility Billing	Outstanding	Check	-34.52					
11/29/2021		<u>28764</u>	CARLOS A VALLES	Utility Billing	Outstanding	Check	-7.35					
11/29/2021		28765	DESERT VIEW HOMES, LLC.	Utility Billing	Outstanding	Check	-0.57					
11/29/2021		28766	DESERT VIEW HOMES, LLC.	Utility Billing	Outstanding	Check	-25.25					
11/29/2021		28767	MYRA LLOYD	Utility Billing	Outstanding	Check	-18.68					
11/29/2021		28768	JEANINE CELESTE RODRIGUEZ	Utility Billing	Outstanding	Check	-192.47					
11/29/2021		<u>28769</u>	DESERT VIEW HOMES, LLC.	Utility Billing	Outstanding	Check	-40.68					
11/29/2021		28770	JESSICA J VARGAS	Utility Billing	Outstanding	Check	-68.95					
11/29/2021		28771	JACK COMPTON	Utility Billing	Outstanding	Check	-233.17					
11/29/2021		28772	JOHN GARRETT	Utility Billing	Outstanding	Check	-67.49					
11/29/2021		<u>28773</u>	RICHARD AROS	Utility Billing	Outstanding	Check	-75.28					
11/29/2021		28774	ENCHANTED DESERT HOMES LLC	Utility Billing	Outstanding	Check	-53.02					
11/29/2021		28775	FEDERICO DELEON	Utility Billing	Outstanding	Check	-100.00					
11/29/2021		28776	RIO SERVICES	Utility Billing	Outstanding	Check	-108.97					
11/29/2021		28777	HYDRANT HARMONY BUILDING	Utility Billing	Outstanding	Check	-92.10					
11/29/2021		28778	HYDRANT WILLIAMS ENGINEERING CONSTRUCTION	Utility Billing	Outstanding	Check	-936.80					
11/29/2021		28779	BEVIN NIEMANN	Utility Billing	Outstanding	Check	-62.61					
11/29/2021		28780	360TRAINING.COM,INC	Accounts Payable	Outstanding	Check	-740.95					
11/29/2021		28781	360TRAINING.COM,INC	Accounts Payable	Outstanding	Check	-1,594.90					
11/29/2021	11/30/2021	28782	8 X 8 INC	Accounts Payable	Cleared	Check	-1,182.88					
11/29/2021	11/30/2021	28783	AFLAC	Accounts Payable	Cleared	Check	-870.46					
11/29/2021		<u>28784</u>	Bohannan Huston	Accounts Payable	Outstanding	Check	-11,770.86					
11/29/2021		<u>28785</u>	Bohannan Huston	Accounts Payable	Outstanding	Check	-4,111.67					
11/29/2021		<u>28786</u>	Celina M Apodaca	Accounts Payable	Outstanding	Check	-141.89					
11/29/2021		<u>28787</u>	Celina M Apodaca	Accounts Payable	Outstanding	Check	-54.16					

12/10/2021 1:51:39 PM Page 1 of 7

Issued	Cleared						
Date	Date	Number	Description	Module	Status	Туре	Amount
11/29/2021	11/30/2021	28788	Century Link	Accounts Payable	Cleared	Check	-70.80
11/29/2021	11/30/2021	28789	City of Las Cruces	Accounts Payable	Cleared	Check	-438.07
11/29/2021	11/30/2021	<u>28790</u>	City of Las Cruces	Accounts Payable	Cleared	Check	-7,591.43
11/29/2021	11/30/2021	<u>28791</u>	City of Las Cruces	Accounts Payable	Cleared	Check	-16.87
11/29/2021	11/30/2021	28792	City of Las Cruces	Accounts Payable	Cleared	Check	-1,592.08
11/29/2021	11/30/2021	28793	City of Las Cruces	Accounts Payable	Cleared	Check	-722.74
11/29/2021	11/30/2021	28794	City of Las Cruces	Accounts Payable	Cleared	Check	-438.07
11/29/2021	11/30/2021	<u>28795</u>	Comcast	Accounts Payable	Cleared	Check	-271.00
11/29/2021	11/30/2021	<u>28796</u>	Comcast	Accounts Payable	Cleared	Check	-311.54
11/29/2021	11/30/2021	28797	Comcast	Accounts Payable	Cleared	Check	-407.27
11/29/2021		28798	Core & Main LP	Accounts Payable	Outstanding	Check	-13.34
11/29/2021		28799	Core & Main LP	Accounts Payable	Outstanding	Check	-8,285.95
11/29/2021		28800	Core & Main LP	Accounts Payable	Outstanding	Check	-15,630.33
11/29/2021		<u>28801</u>	Core & Main LP	Accounts Payable	Outstanding	Check	-2,892.94
11/29/2021	11/30/2021	28802	Delta Dental of New Mexico	Accounts Payable	Cleared	Check	-913.84
11/29/2021		28803	Dona Ana County Treasurer	Accounts Payable	Outstanding	Check	-1,015.76
11/29/2021		28804	Dona Ana County Treasurer	Accounts Payable	Outstanding	Check	-8.92
11/29/2021		<u>28805</u>	Dona Ana County Treasurer	Accounts Payable	Outstanding	Check	-573.56
11/29/2021		<u>28806</u>	Dona Ana County Treasurer	Accounts Payable	Outstanding	Check	-258.04
11/29/2021		28807	Dona Ana County Treasurer	Accounts Payable	Outstanding	Check	-11.52
11/29/2021		28808	Dona Ana County Treasurer	Accounts Payable	Outstanding	Check	-938.64
11/29/2021		28809	Dona Ana County Treasurer	Accounts Payable	Outstanding	Check	-2,249.16
11/29/2021		<u>28810</u>	Dona Ana County Treasurer	Accounts Payable	Outstanding	Check	-3,081.96
11/29/2021		<u>28811</u>	Dona Ana County Treasurer	Accounts Payable	Outstanding	Check	-186.84
11/29/2021		<u>28812</u>	Dona Ana County Treasurer	Accounts Payable	Outstanding	Check	-2,277.48
11/29/2021		28813	Dona Ana County Treasurer	Accounts Payable	Outstanding	Check	-26.72
11/29/2021		28814	Dona Ana County Treasurer	Accounts Payable	Outstanding	Check	-37.32
11/29/2021		28815	Dona Ana County Treasurer	Accounts Payable	Outstanding	Check	-275.80
11/29/2021		<u>28816</u>	Dona Ana County Treasurer	Accounts Payable	Outstanding	Check	-16.00
11/29/2021		28817	Dona Ana County Treasurer	Accounts Payable	Outstanding	Check	-275.80
11/29/2021		28818	Dona Ana County Treasurer	Accounts Payable	Outstanding	Check	-13.36
11/29/2021		28819	Dona Ana County Treasurer	Accounts Payable	Outstanding	Check	-5.00
11/29/2021		28820	Dona Ana County Treasurer	Accounts Payable	Outstanding	Check	-777.76
11/29/2021		<u>28821</u>	Dona Ana County Treasurer	Accounts Payable	Outstanding	Check	-5.00
11/29/2021		28822	Dona Ana County Treasurer	Accounts Payable	Outstanding	Check	-11.52
11/29/2021		28823	Dona Ana County Treasurer	Accounts Payable	Outstanding	Check	-274.28
11/29/2021		28824	Dona Ana County Treasurer	Accounts Payable	Outstanding	Check	-275.80
11/29/2021		28825	Dona Ana County Treasurer	Accounts Payable	Outstanding	Check	-9.44
11/29/2021		<u>28826</u>	Dona Ana County Treasurer	Accounts Payable	Outstanding	Check	-173.48
11/29/2021		28827	Dona Ana County Treasurer	Accounts Payable	Outstanding	Check	-8.92
11/29/2021		28828	Dona Ana County Treasurer	Accounts Payable	Outstanding	Check	-3,495.60
11/29/2021		28829	Dona Ana County Treasurer	Accounts Payable	Outstanding	Check	-8.92
11/29/2021		28830	Dona Ana County Treasurer	Accounts Payable	Outstanding	Check	-1,609.28

12/10/2021 1:51:39 PM Page 2 of 7

Issued	Cleared						
Date	Date	Number	Description	Module	Status	Туре	Amount
11/29/2021		<u>28831</u>	Dona Ana County Treasurer	Accounts Payable	Outstanding	Check	-10.68
11/29/2021		28832	Dona Ana County Treasurer	Accounts Payable	Outstanding	Check	-177.92
11/29/2021		<u>28833</u>	Dona Ana County Treasurer	Accounts Payable	Outstanding	Check	-8.92
11/29/2021		28834	Dona Ana County Treasurer	Accounts Payable	Outstanding	Check	-256.24
11/29/2021		<u>28835</u>	Dona Ana County Treasurer	Accounts Payable	Outstanding	Check	-275.80
11/29/2021		<u>28836</u>	Dona Ana County Treasurer	Accounts Payable	Outstanding	Check	-42.72
11/29/2021		<u>28837</u>	Dona Ana County Treasurer	Accounts Payable	Outstanding	Check	-5.00
11/29/2021	11/30/2021	28838	Dona Ana Mutual Domestic Water Consumers Association	Accounts Payable	Cleared	Check	-36.22
11/29/2021	11/30/2021	28839	Dona Ana Mutual Domestic Water Consumers Association	Accounts Payable	Cleared	Check	-75.37
11/29/2021	11/30/2021	28840	Dona Ana Mutual Domestic Water Consumers Association	Accounts Payable	Cleared	Check	-75.46
11/29/2021	11/30/2021	<u>28841</u>	Dona Ana Mutual Domestic Water Consumers Association	Accounts Payable	Cleared	Check	-53.90
11/29/2021		28842	DPC Industries, Inc.	Accounts Payable	Outstanding	Check	-3,299.85
11/29/2021		28843	DPC Industries, Inc.	Accounts Payable	Outstanding	Check	-240.00
11/29/2021		28844	Eagle Security, LLC	Accounts Payable	Outstanding	Check	-162.71
11/29/2021	11/30/2021	28845	El Paso Electric	Accounts Payable	Cleared	Check	-301.57
11/29/2021	11/30/2021	28846	El Paso Electric	Accounts Payable	Cleared	Check	-321.31
11/29/2021	11/30/2021	28847	El Paso Electric	Accounts Payable	Cleared	Check	-15.76
11/29/2021	11/30/2021	28848	El Paso Electric	Accounts Payable	Cleared	Check	-22.50
11/29/2021	11/30/2021	28849	El Paso Electric	Accounts Payable	Cleared	Check	-15.76
11/29/2021	11/30/2021	<u>28850</u>	El Paso Electric	Accounts Payable	Cleared	Check	-1,593.81
11/29/2021	11/30/2021	<u>28851</u>	El Paso Electric	Accounts Payable	Cleared	Check	-414.49
11/29/2021	11/30/2021	28852	El Paso Electric	Accounts Payable	Cleared	Check	-2,577.34
11/29/2021	11/30/2021	28853	El Paso Electric	Accounts Payable	Cleared	Check	-17.56
11/29/2021	11/30/2021	<u>28854</u>	El Paso Electric	Accounts Payable	Cleared	Check	-22.50
11/29/2021	11/30/2021	<u>28855</u>	El Paso Electric	Accounts Payable	Cleared	Check	-206.73
11/29/2021	11/30/2021	<u>28856</u>	El Paso Electric	Accounts Payable	Cleared	Check	-284.32
11/29/2021	11/30/2021	<u>28857</u>	El Paso Electric	Accounts Payable	Cleared	Check	-1,688.03
11/29/2021	11/30/2021	<u>28858</u>	El Paso Electric	Accounts Payable	Cleared	Check	-45.68
11/29/2021	11/30/2021	28859	El Paso Electric	Accounts Payable	Cleared	Check	-1,479.25
11/29/2021	11/30/2021	<u>28860</u>	El Paso Electric	Accounts Payable	Cleared	Check	-334.31
11/29/2021	11/30/2021	<u>28861</u>	El Paso Electric	Accounts Payable	Cleared	Check	-451.46
11/29/2021	11/30/2021	28862	El Paso Electric	Accounts Payable	Cleared	Check	-2,150.36
11/29/2021	11/30/2021	<u>28863</u>	El Paso Electric	Accounts Payable	Cleared	Check	-15.76
11/29/2021	11/30/2021	<u>28864</u>	El Paso Electric	Accounts Payable	Cleared	Check	-57.56
11/29/2021	11/30/2021	<u>28865</u>	El Paso Electric	Accounts Payable	Cleared	Check	-126.02
11/29/2021	11/30/2021	<u>28866</u>	El Paso Electric	Accounts Payable	Cleared	Check	-49.34
11/29/2021	11/30/2021	<u>28867</u>	El Paso Electric	Accounts Payable	Cleared	Check	-15.76
11/29/2021	11/30/2021	28868	El Paso Electric	Accounts Payable	Cleared	Check	-160.41
11/29/2021	11/30/2021	28869	El Paso Electric	Accounts Payable	Cleared	Check	-85.10
11/29/2021	11/30/2021	28870	El Paso Electric	Accounts Payable	Cleared	Check	-111.66
11/29/2021	11/30/2021	<u>28871</u>	El Paso Electric	Accounts Payable	Cleared	Check	-15.76
11/29/2021	11/30/2021	28872	El Paso Electric	Accounts Payable	Cleared	Check	-319.24
11/29/2021	11/30/2021	<u>28873</u>	El Paso Electric	Accounts Payable	Cleared	Check	-3,922.92

12/10/2021 1:51:39 PM Page 3 of 7

Dank mansa	cuon neport						issucu Butc
Issued	Cleared						
Date	Date	Number	Description	Module	Status	Туре	Amount
11/29/2021	11/30/2021	28874	El Paso Electric	Accounts Payable	Cleared	Check	-1,299.63
11/29/2021		28875	EMT Electric	Accounts Payable	Outstanding	Check	-238.29
11/29/2021		<u>28876</u>	EVOQUA WATER TECHNOLOGIES, LLC	Accounts Payable	Outstanding	Check	-13,626.69
11/29/2021	11/30/2021	<u>28877</u>	FLEETMATICS USA LLC	Accounts Payable	Cleared	Check	-689.61
11/29/2021		<u>28878</u>	Frank & Martha Silva	Accounts Payable	Outstanding	Check	-40.00
11/29/2021		28879	Grassel, Kevin	Accounts Payable	Outstanding	Check	-9.75
11/29/2021	11/30/2021	28880	HOMESERVE USA CORP	Accounts Payable	Cleared	Check	-10,171.05
11/29/2021		<u>28881</u>	Hoop T Dudes Inc	Accounts Payable	Outstanding	Check	-281.45
11/29/2021	11/30/2021	28882	Internal Revenue Service	Accounts Payable	Cleared	Check	-43.62
11/29/2021	11/30/2021	28883	Internal Revenue Service	Accounts Payable	Cleared	Check	-10,374.85
11/29/2021	11/30/2021	28884	Internal Revenue Service	Accounts Payable	Cleared	Check	-10,695.31
11/29/2021	11/30/2021	28885	Kosh Solutions, LLC	Accounts Payable	Cleared	Check	-2,145.20
11/29/2021		<u>28886</u>	L & E Motor Works Ltd	Accounts Payable	Outstanding	Check	-287.03
11/29/2021		28887	Law Office of Joshua L. Smith, LLC	Accounts Payable	Outstanding	Check	-176.55
11/29/2021		28888	Law Office of Joshua L. Smith, LLC	Accounts Payable	Outstanding	Check	-375.84
11/29/2021		28889	Law Office of Joshua L. Smith, LLC	Accounts Payable	Outstanding	Check	-2,725.68
11/29/2021		28890	Law Office of Joshua L. Smith, LLC	Accounts Payable	Outstanding	Check	-309.77
11/29/2021		28891	Maddox Plumbing. IC	Accounts Payable	Outstanding	Check	-209.58
11/29/2021	11/30/2021	28892	MEGAHURTZ COMPUTER CONSULTING, INC.	Accounts Payable	Cleared	Check	-54.16
11/29/2021		28893	MORSCO Supply, LLC	Accounts Payable	Outstanding	Check	-210.00
11/29/2021	11/30/2021	28894	Natural Gas Processing Co., and its divisions	Accounts Payable	Cleared	Check	-24.47
11/29/2021	11/30/2021	28895	Natural Gas Processing Co., and its divisions	Accounts Payable	Cleared	Check	-27.12
11/29/2021	11/30/2021	<u>28896</u>	Natural Gas Processing Co., and its divisions	Accounts Payable	Cleared	Check	-25.35
11/29/2021	11/30/2021	28897	Natural Gas Processing Co., and its divisions	Accounts Payable	Cleared	Check	-15.02
11/29/2021	11/30/2021	28898	Natural Gas Processing Co., and its divisions	Accounts Payable	Cleared	Check	-20.92
11/29/2021	11/30/2021	28899	Natural Gas Processing Co., and its divisions	Accounts Payable	Cleared	Check	-20.92
11/29/2021		28900	New Mexico Child Support Enforcement Division	Accounts Payable	Outstanding	Check	-142.62
11/29/2021		28901	New Mexico Child Support Enforcement Division	Accounts Payable	Outstanding	Check	-35.11
11/29/2021		28902	New Mexico Child Support Enforcement Division	Accounts Payable	Outstanding	Check	-142.62
11/29/2021		28903	New Mexico Child Support Enforcement Division	Accounts Payable	Outstanding	Check	-35.11
11/29/2021	11/30/2021	28904	New Mexico Mutual Casualty Company	Accounts Payable	Cleared	Check	-1,270.00
11/29/2021		28905	New Mexico Rural Water Association	Accounts Payable	Outstanding	Check	-6,925.00
11/29/2021	11/30/2021	<u>28906</u>	New Mexico State Tax & Revenue	Accounts Payable	Cleared	Check	-115.95
11/29/2021	11/30/2021	28907	New Mexico State Tax & Revenue	Accounts Payable	Cleared	Check	-1,298.38
11/29/2021	11/30/2021	28908	New Mexico State Tax & Revenue	Accounts Payable	Cleared	Check	-372.77
11/29/2021	11/30/2021	28909	OpenEdge	Accounts Payable	Cleared	Check	-4,208.20
11/29/2021	11/30/2021	28910	OpenEdge	Accounts Payable	Cleared	Check	-611.11
11/29/2021	11/30/2021	28911	Pitney Bowes Global Financial Services LLC	Accounts Payable	Cleared	Check	-201.00
11/29/2021		28912	Shine 4 Ever Commercial Services, LLC	Accounts Payable	Outstanding	Check	-649.88
11/29/2021	11/30/2021	28913	Southwest Disposal	Accounts Payable	Cleared	Check	-276.23
11/29/2021	11/30/2021	28914	Southwest Disposal	Accounts Payable	Cleared	Check	-158.79
11/29/2021		<u>28915</u>	State of New Mexico	Accounts Payable	Outstanding	Check	-760.00
11/29/2021	11/30/2021	<u>28916</u>	State of New Mexico	Accounts Payable	Cleared	Check	-8,861.94

12/10/2021 1:51:39 PM Page 4 of 7

Issued	Cleared						
Date	Date	Number	Description	Module	Status	Туре	Amount
11/29/2021	11/30/2021	28917	United Healthcare	Accounts Payable	Cleared	Check	-18,656.68
11/29/2021	11/30/2021	<u>28918</u>	UNUM	Accounts Payable	Cleared	Check	-993.63
11/29/2021		<u>28919</u>	USA Bluebook	Accounts Payable	Outstanding	Check	-348.55
11/29/2021		<u>28920</u>	USA Bluebook	Accounts Payable	Outstanding	Check	-1,574.03
11/29/2021	11/30/2021	<u>28921</u>	USDA-RUS	Accounts Payable	Cleared	Check	-2,958.00
11/29/2021	11/30/2021	28922	USDA-RUS	Accounts Payable	Cleared	Check	-2,693.00
11/29/2021	11/30/2021	28923	USDA-RUS	Accounts Payable	Cleared	Check	-7,291.00
11/29/2021	11/30/2021	<u>28924</u>	USDA-RUS	Accounts Payable	Cleared	Check	-2,376.00
11/29/2021		<u>28925</u>	VallI Information Systems, Inc	Accounts Payable	Outstanding	Check	-3,372.53
11/29/2021	11/30/2021	<u>28926</u>	Verizon Wireless	Accounts Payable	Cleared	Check	-585.30
11/29/2021		28927	Vermeer New Mexico, Inc	Accounts Payable	Outstanding	Check	-2,073.76
11/29/2021		28928	Wagner Equipment CO	Accounts Payable	Outstanding	Check	-228.00
11/29/2021	11/30/2021	28929	Wells Fargo Bank	Accounts Payable	Cleared	Check	-1,695.39
11/29/2021	11/30/2021	<u>28930</u>	Wells Fargo Bank	Accounts Payable	Cleared	Check	-517.22
11/29/2021	11/30/2021	<u>28931</u>	WEX Fleet Universal	Accounts Payable	Cleared	Check	-2,805.69
11/29/2021		28932	WorkMed Inc ./Benito Gallardo	Accounts Payable	Outstanding	Check	-205.79
11/30/2021		28933	American Document Services	Accounts Payable	Outstanding	Check	-186.57
11/30/2021		<u>28934</u>	Bohannan Huston	Accounts Payable	Outstanding	Check	-6,688.30
11/30/2021		<u>28935</u>	Celina M Apodaca	Accounts Payable	Outstanding	Check	-16.25
11/30/2021		<u>28936</u>	Celina M Apodaca	Accounts Payable	Outstanding	Check	-16.25
11/30/2021		<u>28937</u>	Celina M Apodaca	Accounts Payable	Outstanding	Check	-16.25
11/30/2021		28938	Celina M Apodaca	Accounts Payable	Outstanding	Check	-141.89
11/30/2021		28939	Elephant Butte Irrigation District	Accounts Payable	Outstanding	Check	-6,784.63
11/30/2021		<u>28940</u>	MORSCO Supply, LLC	Accounts Payable	Outstanding	Check	-59.00
11/30/2021		<u>28941</u>	New Mexico State Tax & Revenue	Accounts Payable	Outstanding	Check	-26,131.50
11/30/2021		28942	New Mexico State Tax & Revenue	Accounts Payable	Outstanding	Check	-2,210.14
11/30/2021	11/30/2021	28943	Secretary of State of New Mexico	Accounts Payable	Cleared	Check	-10.00
11/30/2021	11/30/2021	<u>28944</u>	Secretary of State of New Mexico	Accounts Payable	Cleared	Check	-10.00
11/30/2021		<u>28945</u>	Sisbarro	Accounts Payable	Outstanding	Check	-676.28
11/30/2021	11/30/2021	<u>28946</u>	State of New Mexico	Accounts Payable	Cleared	Check	-8,823.07
11/30/2021	11/30/2021	<u>28947</u>	VISION SERVICE PLAN	Accounts Payable	Cleared	Check	-223.26
11/30/2021	11/30/2021	28948	Wells Fargo Bank	Accounts Payable	Cleared	Check	-8,483.05
						Check Total: (196)	-291,054.31
EFT							
11/08/2021	11/30/2021	EFT00024FY22	Payroll EFT	Payroll	Cleared	EFT	-11,743.62
11/08/2021	11/30/2021	EFT00025FY22	Payroll EFT	Payroll	Cleared	EFT	-19,430.38
11/18/2021	11/30/2021	EFT00026FY22	Payroll EFT	Payroll	Cleared	EFT	-263.19
11/22/2021	11/30/2021	EFT00027FY22	Payroll EFT	Payroll	Cleared	EFT	-11,594.58
11/22/2021	11/30/2021	EFT00028FY22	Payroll EFT	Payroll	Cleared	EFT	-18,855.98
11/22/2021	11/30/2021	EFT00042FY22	Payroll EFT	Payroll	Cleared	EFT	-185.64
11/30/2021		<u>650</u>	New Mexico Finance Authority	Accounts Payable	Outstanding	EFT	-10,437.75
11/30/2021		<u>651</u>	New Mexico Finance Authority	Accounts Payable	Outstanding	EFT	-11,779.92

12/10/2021 1:51:39 PM Page 5 of 7

Issued	Cleared						
Date	Date	Number	Description	Module	Status	Туре	Amount
11/30/2021		<u>652</u>	New Mexico Finance Authority	Accounts Payable	Outstanding	EFT	-7,925.04
						EFT Total: (9)	-92,216.10
						Bank Account Total: (205)	-383,270.41
						Report Total: (205)	-383,270.41

12/10/2021 1:51:39 PM Page 6 of 7



Group Summary



For Fiscal: FY 2021 - 2022 Period Ending: 11/30/2021

						Variance	
		Original	Current	Period	Fiscal	Favorable	Percent
StateRpt		Total Budget	Total Budget	Activity	Activity	(Unfavorable)	Remaining
Fund: 100 - General Operating Fund							
Revenue							
400 - Water Sales		4,230,000.00	4,230,000.00	373,446.25	2,010,192.59	-2,219,807.41	52.48 %
405 - Wastewater Sales		815,000.00	815,000.00	79,882.66	351,604.28	-463,395.72	56.86 %
410 - Connection/Reconnection Charges		130,000.00	130,000.00	8,242.42	49,399.76	-80,600.24	62.00 %
420 - Water New Connections & Service Fees		1,530,000.00	1,530,000.00	62,086.75	598,629.23	-931,370.77	60.87 %
425 - Wastewater New Connections & Service Fees		400,000.00	400,000.00	18,965.50	143,285.48	-256,714.52	64.18 %
430 - Water Late Fees & Penalties		75,000.00	75,000.00	5,284.03	35,768.22	-39,231.78	52.31 %
435 - Wastewater Late Fees & Penalties		12,000.00	12,000.00	458.69	4,101.05	-7,898.95	65.82 %
440 - Taxes		25,000.00	25,000.00	1,736.71	10,160.28	-14,839.72	59.36 %
450 - Other Operating Revenue	_	69,075.00	69,075.00	26,471.26	50,243.78	-18,831.22	27.26 %
	Revenue Total:	7,286,075.00	7,286,075.00	576,574.27	3,253,384.67	-4,032,690.33	55.35 %
Expense							
500 - Salaries		1,332,500.00	1,332,500.00	91,000.38	506,042.42	826,457.58	62.02 %
501 - Emlployee Benefits		527,300.00	527,300.00	32,398.60	192,000.87	335,299.13	63.59 %
505 - Electricity		327,000.00	327,000.00	18,121.90	129,648.22	197,351.78	60.35 %
515 - Other Utilities - Gas, Water, Sewer, Telephone		61,000.00	61,000.00	3,709.59	23,483.76	37,516.24	61.50 %
520 - System Parts & Supplies		709,500.00	709,500.00	40,413.44	178,739.19	530,760.81	74.81 %
525 - System Repairs and Maintenance		475,000.00	475,000.00	538.66	110,711.01	364,288.99	76.69 %
530 - Vehicles Expenses		46,000.00	46,000.00	3,481.97	18,187.99	27,812.01	60.46 %
535 - Office and Administrative Expenses		167,650.00	167,650.00	5,335.88	31,232.80	136,417.20	81.37 %
540 - Professional Services - Accounting, Engineering	g, L	321,500.00	321,500.00	12,658.04	77,114.81	244,385.19	76.01 %
545 - Insurance		60,000.00	60,000.00	0.00	0.00	60,000.00	100.00 %
550 - Due, Fees, Permits and Licenses		194,600.00	194,600.00	7,968.60	45,783.74	148,816.26	76.47 %
555 - Taxes - Gross Receipts Tax, Conservation Fee		375,000.00	375,000.00	27,918.60	162,505.67	212,494.33	56.67 %
560 - Training		33,000.00	33,000.00	2,335.85	22,201.13	10,798.87	32.72 %
590 - Miscellaneous		278,050.00	278,050.00	30,003.85	75,059.39	202,990.61	73.01 %
598 - Debt Payment - Principlal		856,000.00	856,000.00	27,044.48	312,985.88	543,014.12	63.44 %
599 - Debt Payments - Interest		460,000.00	460,000.00	18,416.23	168,265.51	291,734.49	63.42 %
750 - Water Rights Expense		300,000.00	300,000.00	0.00	0.00	300,000.00	100.00 %
	Expense Total:	6,524,100.00	6,524,100.00	321,346.07	2,053,962.39	4,470,137.61	68.52 %
Fund: 100 - General Operating Fund	Surplus (Deficit):	761,975.00	761,975.00	255,228.20	1,199,422.28	437,447.28	-57.41 %
Fund: 200 - Grant/Loan Fund		•				•	
Revenue							
600 - Grant Revenue		12,211,000.00	12,211,000.00	0.00	0.00	-12,211,000.00	100.00 %
	Revenue Total:	12,211,000.00	12,211,000.00	0.00	0.00	-12,211,000.00	100.00 %
Expense							
650 - Grant Expense		11,200,000.00	11,200,000.00	29,355.46	300,640.52	10,899,359.48	97.32 %
	Expense Total:	11,200,000.00	11,200,000.00	29,355.46	300,640.52	10,899,359.48	97.32 %
Fund: 200 - Grant/Loan Fund	_	1,011,000.00	1,011,000.00	-29,355.46	-300,640.52	-1,311,640.52	129.74 %
	Surpius (Dericity.	1,011,000.00	1,011,000.00	-23,333.40	-300,040.32	-1,311,040.32	123.74 /6
Fund: 900 - Restricted Reserve Fund							
Revenue							
450 - Other Operating Revenue		4,500.00	4,500.00	0.00	0.00	-4,500.00	100.00 %
	Revenue Total:	4,500.00	4,500.00	0.00	0.00	-4,500.00	100.00 %
Expense							
650 - Grant Expense		1,295,000.00	1,295,000.00	0.00	0.00	1,295,000.00	100.00 %
740 - Capital Purchases		410,000.00	410,000.00	0.00	12,239.31	397,760.69	97.01 %

12/10/2021 1:52:15 PM Page 1 of 3

For Fiscal: FY 2021 - 2022 Period Ending: 11/30/2021

StateRpt		Original Total Budget	Current Total Budget	Period Activity	Fiscal Activity	Variance Favorable (Unfavorable)	Percent Remaining
	Expense Total:	1,705,000.00	1,705,000.00	0.00	12,239.31	1,692,760.69	99.28 %
	Fund: 900 - Restricted Reserve Fund Surplus (Deficit):	-1,700,500.00	-1,700,500.00	0.00	-12,239.31	1,688,260.69	99.28 %
	Report Surplus (Deficit):	72,475.00	72,475.00	225,872.74	886,542.45	814,067.45	-1,123.24 %

12/10/2021 1:52:15 PM Page 2 of 3

Fund Summary

Fund	Original Total Budget	Current Total Budget	Period Activity	Fiscal Activity	Variance Favorable (Unfavorable)	
100 - General Operating Fund	761,975.00	761,975.00	255,228.20	1,199,422.28	437,447.28	
200 - Grant/Loan Fund	1,011,000.00	1,011,000.00	-29,355.46	-300,640.52	-1,311,640.52	
900 - Restricted Reserve Fund	-1,700,500.00	-1,700,500.00	0.00	-12,239.31	1,688,260.69	
Report Surplus (Deficit):	72,475.00	72,475.00	225,872.74	886,542.45	814,067.45	

12/10/2021 1:52:15 PM Page 3 of 3





Part		Prior Year	Current Year	Variance Favorable /
ReportOnly1: 10 - Current Assets ReportOnly1: 1				•
ReportOnly1: 10 - Current Assets	Fund: 100 - General Operating Fund			
100 - Cash & Cash Equivalents 2,252,918.86 3,101,327.94 848,409.08 105 - Due From Other Governments 0.000 0.000 0.000 1.000	Assets			
105 - Due From Other Governments	ReportOnly1: 10 - Current Assets			
110 - Accounts Receivable	100 - Cash & Cash Equivalents	2,252,918.86	3,101,327.94	848,409.08
120 - Fund Transfers	105 - Due From Other Governments	0.00	0.00	0.00
130 - Inventories	110 - Accounts Receivable	0.00	0.00	0.00
140 - Prepaid Expenses 0.00 0.00 0.00 145 - Refundable Deposits 0.00 0.00 0.00 0.00 145 - Restricted Cash 1842/94,00 1842/57.12 7.77 7.77 147 - Restricted Investments Total ReportOnly1 10 - Current Assets: 2,984,012.61 4,170,526.11 1,186,513.50 1,186,	120 - Fund Transfers	11,481.19	321,521.59	310,040.40
145 - Refundable Deposits	130 - Inventories	535,363.16	563,419.46	28,056.30
146 - Restricted Cash	140 - Prepaid Expenses	0.00	0.00	0.00
147 - Restricted Investments	145 - Refundable Deposits	0.00	0.00	0.00
Total ReportOnly1: 15 - Long-term Assets: 2,984,012.61 4,170,526.11 1,186,513.50	146 - Restricted Cash	184,249.40	184,257.12	7.72
ReportOnly1: 15 - Long-term Assets	147 - Restricted Investments	0.00	0.00	0.00
150 - Capital Assets, Net 0.00	Total ReportOnly1 10 - Current Assets:	2,984,012.61	4,170,526.11	1,186,513.50
150 - Capital Assets, Net	ReportOnly1: 15 - Long-term Assets			
Total ReportOnly1 15 - Long-term Assets: 0.00 0.00 0.00		0.00	0.00	0.00
Total Assets: 2,984,012.61 4,170,526.11 1,186,513.05	150 - Capital Assets, Net	0.00	0.00	0.00
Name	Total ReportOnly1 15 - Long-term Assets:	0.00	0.00	0.00
Name	Total Assets:	2.984.012.61	4.170.526.11	1.186.513.50
Name	=		,,,,,,,,,,,,,,,,,,,,,,,,,,,,,,,,,,,,,,,	
105 - Due From Other Governments 0.00 1.00	Liability			
130 - Inventories	ReportOnly1: 10 - Current Assets			
Total ReportOnly1 10 - Current Assets: 0.00 -14,844.38 14,844.38	105 - Due From Other Governments	0.00	0.00	0.00
ReportOnly1: 20 - Short-term Liabilities	130 - Inventories	0.00	-14,844.38	14,844.38
200 - Accounts Payable -1,059.58 -15,711.98 14,652.40 210 - Due to Other Governents 0.00 0.00 0.00 214 - Accrued Payroll 970.94 17,558.40 -16,588.00 222 - Customer Deposits 0.00	Total ReportOnly1 10 - Current Assets:	0.00	-14,844.38	14,844.38
200 - Accounts Payable -1,059.58 -15,711.98 14,652.40 210 - Due to Other Governents 0.00 0.00 0.00 214 - Accrued Payroll 970.94 17,558.40 -16,588.00 222 - Customer Deposits 0.00	ReportOnlv1: 20 - Short-term Liabilities			
210 - Due to Other Governents 0.00 0.00 0.00 214 - Accrued Payroll 970.94 17,558.94 -16,588.00 222 - Customer Deposits 0.00 0.0		-1.059.58	-15.711.98	14.652.40
214 - Accrued Payroll 222 - Customer Deposits 0.00	·	•	•	•
Total ReportOnly1 20 - Short-term Liabilities: -88.64 1,846.96 -1,935.60	•		•	•
ReportOnly1: 25 - Long-term Liabilities 250 - Compensated Absences 0.00	· —			
250 - Compensated Absences 0.00			,	,
Total ReportOnly1 25 - Long-term Liabilities: 0.00 0		0.00	0.00	0.00
Total ReportOnly1 25 - Long-term Liabilities: 0.00 0.00 0.00 0.00 Total Liability: -88.64 -12,997.42 12,908.78 ReportOnly1: 15 - Long-term Assets 99,669.86 99,669.86 0.00 Total ReportOnly1 15 - Long-term Assets: 99,669.86 99,669.86 0.00 ReportOnly1: 30 - Net Assets 957,647.39 2,884,431.39 0.00 Total ReportOnly1 30 - Net Assets: 957,647.39 2,884,431.39 0.00 Total ReportOnly1 30 - Net Assets: 957,647.39 2,884,431.39 0.00 Total Revenue 1,057,317.25 2,984,101.25 0.00 Total Revenue 6,934,736.65 3,253,384.67 -3,681,351.98 Total Expense 5,021,737.82 2,053,962.39 2,967,775.43 Revenues Over/(Under) Expenses 1,912,998.83 1,199,422.28 -713,576.55 Total Equity and Current Surplus (Deficit): 2,970,316.08 4,183,523.53 1,213,207.45	·			
Total Liability: -88.64 -12,997.42 12,908.78	_			
Equity ReportOnly1: 15 - Long-term Assets 150 - Capital Assets, Net 99,669.86 99,669.86 0.00 Total ReportOnly1 15 - Long-term Assets: 99,669.86 99,669.86 0.00 ReportOnly1: 30 - Net Assets 300 - Net Assets 957,647.39 2,884,431.39 0.00 Total ReportOnly1 30 - Net Assets: 957,647.39 2,884,431.39 0.00 Total Revenue 6,934,736.65 3,253,384.67 -3,681,351.98 Total Expense 5,021,737.82 2,053,962.39 2,967,775.43 Revenues Over/(Under) Expenses 1,912,998.83 1,199,422.28 -713,576.55 Total Equity and Current Surplus (Deficit): 2,970,316.08 4,183,523.53 1,213,207.45	Total ReportOnly1 25 - Long-term Liabilities:	0.00	0.00	
ReportOnly1: 15 - Long-term Assets 150 - Capital Assets, Net 99,669.86 99,669.86 0.00 Total ReportOnly1 15 - Long-term Assets: 99,669.86 99,669.86 0.00 ReportOnly1: 30 - Net Assets 300 - Net Assets 957,647.39 2,884,431.39 0.00 Total ReportOnly1 30 - Net Assets: 957,647.39 2,884,431.39 0.00 Total Beginning Equity: 1,057,317.25 2,984,101.25 0.00 Total Revenue 6,934,736.65 3,253,384.67 -3,681,351.98 Total Expense 5,021,737.82 2,053,962.39 2,967,775.43 Revenues Over/(Under) Expenses 1,912,998.83 1,199,422.28 -713,576.55 Total Equity and Current Surplus (Deficit): 2,970,316.08 4,183,523.53 1,213,207.45	Total Liability:	-88.64	-12,997.42	12,908.78
ReportOnly1: 15 - Long-term Assets 150 - Capital Assets, Net 99,669.86 99,669.86 0.00 Total ReportOnly1 15 - Long-term Assets: 99,669.86 99,669.86 0.00 ReportOnly1: 30 - Net Assets 300 - Net Assets 957,647.39 2,884,431.39 0.00 Total ReportOnly1 30 - Net Assets: 957,647.39 2,884,431.39 0.00 Total Beginning Equity: 1,057,317.25 2,984,101.25 0.00 Total Revenue 6,934,736.65 3,253,384.67 -3,681,351.98 Total Expense 5,021,737.82 2,053,962.39 2,967,775.43 Revenues Over/(Under) Expenses 1,912,998.83 1,199,422.28 -713,576.55 Total Equity and Current Surplus (Deficit): 2,970,316.08 4,183,523.53 1,213,207.45	Fauity			
150 - Capital Assets, Net Total ReportOnly1 15 - Long-term Assets: 99,669.86 99,669.86 99,669.86 0.00 ReportOnly1: 30 - Net Assets 300 - Net Assets Total ReportOnly1 30 - Net Assets: 957,647.39 2,884,431.39 0.00 Total Beginning Equity: 1,057,317.25 2,984,101.25 0.00 Total Expense Total Expense Revenues Over/(Under) Expenses Total Equity and Current Surplus (Deficit): 2,970,316.08 99,669.86 99,669.86 0.00 0.00 1,000 0.00	• •			
Total ReportOnly1 15 - Long-term Assets: 99,669.86 99,669.86 0.00 ReportOnly1: 30 - Net Assets 300 - Net Assets Total ReportOnly1 30 - Net Assets: 957,647.39 2,884,431.39 0.00 Total Beginning Equity: 1,057,317.25 2,984,101.25 0.00 Total Revenue 6,934,736.65 3,253,384.67 -3,681,351.98 Total Expense 5,021,737.82 2,053,962.39 2,967,775.43 Revenues Over/(Under) Expenses Total Equity and Current Surplus (Deficit): 2,970,316.08 4,183,523.53 1,213,207.45		99 669 86	99 669 86	0.00
ReportOnly1: 30 - Net Assets 300 - Net Assets 957,647.39 2,884,431.39 0.00 Total ReportOnly1 30 - Net Assets: 957,647.39 2,884,431.39 0.00 Total Beginning Equity: 1,057,317.25 2,984,101.25 0.00 Total Revenue 6,934,736.65 3,253,384.67 -3,681,351.98 Total Expense 5,021,737.82 2,053,962.39 2,967,775.43 Revenues Over/(Under) Expenses 1,912,998.83 1,199,422.28 -713,576.55 Total Equity and Current Surplus (Deficit): 2,970,316.08 4,183,523.53 1,213,207.45			· · · · · · · · · · · · · · · · · · ·	
300 - Net Assets 957,647.39 2,884,431.39 0.00 Total ReportOnly1 30 - Net Assets: 957,647.39 2,884,431.39 0.00 Total Revenue 1,057,317.25 2,984,101.25 0.00 Total Revenue 6,934,736.65 3,253,384.67 -3,681,351.98 Total Expense 5,021,737.82 2,053,962.39 2,967,775.43 Revenues Over/(Under) Expenses 1,912,998.83 1,199,422.28 -713,576.55 Total Equity and Current Surplus (Deficit): 2,970,316.08 4,183,523.53 1,213,207.45	. , ,	33,003.00	33,003.00	0.00
Total ReportOnly1 30 - Net Assets: 957,647.39 2,884,431.39 0.00 Total Beginning Equity: 1,057,317.25 2,984,101.25 0.00 Total Revenue 6,934,736.65 3,253,384.67 -3,681,351.98 Total Expense 5,021,737.82 2,053,962.39 2,967,775.43 Revenues Over/(Under) Expenses 1,912,998.83 1,199,422.28 -713,576.55 Total Equity and Current Surplus (Deficit): 2,970,316.08 4,183,523.53 1,213,207.45				
Total Revenue 6,934,736.65 3,253,384.67 -3,681,351.98 Total Expense 5,021,737.82 2,053,962.39 2,967,775.43 Revenues Over/(Under) Expenses 1,912,998.83 1,199,422.28 -713,576.55 Total Equity and Current Surplus (Deficit): 2,970,316.08 4,183,523.53 1,213,207.45				
Total Revenue 6,934,736.65 3,253,384.67 -3,681,351.98 Total Expense 5,021,737.82 2,053,962.39 2,967,775.43 Revenues Over/(Under) Expenses 1,912,998.83 1,199,422.28 -713,576.55 Total Equity and Current Surplus (Deficit): 2,970,316.08 4,183,523.53 1,213,207.45	Total ReportOnly1 30 - Net Assets:	957,647.39	2,884,431.39	0.00
Total Expense 5,021,737.82 2,053,962.39 2,967,775.43 Revenues Over/(Under) Expenses 1,912,998.83 1,199,422.28 -713,576.55 Total Equity and Current Surplus (Deficit): 2,970,316.08 4,183,523.53 1,213,207.45	Total Beginning Equity:	1,057,317.25	2,984,101.25	0.00
Total Expense 5,021,737.82 2,053,962.39 2,967,775.43 Revenues Over/(Under) Expenses 1,912,998.83 1,199,422.28 -713,576.55 Total Equity and Current Surplus (Deficit): 2,970,316.08 4,183,523.53 1,213,207.45	T. 10	6.02 - 725 55	2 252 224 25	2.604.254.65
Revenues Over/(Under) Expenses 1,912,998.83 1,199,422.28 -713,576.55 Total Equity and Current Surplus (Deficit): 2,970,316.08 4,183,523.53 1,213,207.45				
Total Equity and Current Surplus (Deficit): 2,970,316.08 4,183,523.53 1,213,207.45				
	Revenues Over/(Under) Expenses	1,912,998.83	1,199,422.28	-/13,576.55
Total Liabilities, Equity and Current Surplus (Deficit): 2,970,227.44 4,170,526.11 1,200,298.67	Total Equity and Current Surplus (Deficit):	2,970,316.08	4,183,523.53	1,213,207.45
	Total Liabilities, Equity and Current Surplus (Deficit):	2,970,227.44	4,170,526.11	1,200,298.67

12/10/2021 1:51:50 PM Page 1 of 3

Balance Sheet As Of 11/30/2021

	Prior Year Balance	Current Year Balance	Variance Favorable / (Unfavorable)
Fund: 200 - Grant/Loan Fund			
Assets			
ReportOnly1: 10 - Current Assets			
100 - Cash & Cash Equivalents	0.00	0.00	0.00
105 - Due From Other Governments	0.00	0.00	0.00
120 - Fund Transfers	0.00	-300,640.52	-300,640.52
146 - Restricted Cash	0.00	0.00	0.00
Total ReportOnly1 10 - Current Assets:	0.00	-300,640.52	-300,640.52
ReportOnly1: 15 - Long-term Assets			
150 - Capital Assets, Net	0.00	0.00	0.00
Total ReportOnly1 15 - Long-term Assets:	0.00	0.00	0.00
Total Assets:	0.00	-300,640.52	-300,640.52
Liability			
ReportOnly1: 20 - Short-term Liabilities			
200 - Accounts Payable	0.00	0.00	0.00
Total ReportOnly1 20 - Short-term Liabilities:	0.00	0.00	0.00
ReportOnly1: 25 - Long-term Liabilities			
251 - Long-term Debt	0.00	0.00	0.00
Total ReportOnly1 25 - Long-term Liabilities:	0.00	0.00	0.00
Total Liability:	0.00	0.00	0.00
·			
Equity			
ReportOnly1: 30 - Net Assets			
300 - Net Assets	0.00	0.00	0.00
Total ReportOnly1 30 - Net Assets:	0.00	0.00	0.00
Total Beginning Equity:	0.00	0.00	0.00
Total Revenue	3,325,298.94	0.00	-3,325,298.94
Total Expense	3,225,672.61	300,640.52	2,925,032.09
Revenues Over/(Under) Expenses	99,626.33	-300,640.52	-400,266.85
Total Equity and Current Surplus (Deficit):	99,626.33	-300,640.52	-400,266.85
Total Liabilities, Equity and Current Surplus (Deficit):	99,626.33	-300,640.52	-400,266.85

12/10/2021 1:51:50 PM Page 2 of 3

Balance Sheet As Of 11/30/2021

	Prior Year Balance	Current Year Balance	Variance Favorable / (Unfavorable)
Fund: 900 - Restricted Reserve Fund			
Assets			
ReportOnly1: 10 - Current Assets			
100 - Cash & Cash Equivalents	0.00	0.00	0.00
110 - Accounts Receivable	0.00	0.00	0.00
120 - Fund Transfers	-11,481.19	-20,881.07	-9,399.88
146 - Restricted Cash	0.00	0.00	0.00
147 - Restricted Investments	1,700,043.31	1,697,203.88	-2,839.43
Total ReportOnly1 10 - Current Assets:	1,688,562.12	1,676,322.81	-12,239.31
Total Assets:	1,688,562.12	1,676,322.81	-12,239.31
Liability			
ReportOnly1: 20 - Short-term Liabilities			
200 - Accounts Payable	0.00	0.00	0.00
Total ReportOnly1 20 - Short-term Liabilities:	0.00	0.00	0.00
Total Liability:	0.00	0.00	0.00
Equity			
ReportOnly1: 30 - Net Assets			
300 - Net Assets	1,706,841.02	1,688,562.12	0.00
Total ReportOnly1 30 - Net Assets:	1,706,841.02	1,688,562.12	0.00
Total Beginning Equity:	1,706,841.02	1,688,562.12	0.00
Total Revenue	0.00	0.00	0.00
Total Expense	82,280.33	12,239.31	70,041.02
Revenues Over/(Under) Expenses	-82,280.33	-12,239.31	70,041.02
Total Equity and Current Surplus (Deficit):	1,624,560.69	1,676,322.81	51,762.12
Total Liabilities, Equity and Current Surplus (Deficit):	1,624,560.69	1,676,322.81	51,762.12

12/10/2021 1:51:50 PM Page 3 of 3

Income Statement





For Fiscal: FY 2021 - 2022 Period Ending: 11/30/2021

Forthers	Original	Current	MTD Activity	VTD Activity	Budget
FedRpt2	Total Budget	Total Budget	MTD Activity	YTD Activity	Remaining
Fund: 100 - General Operating Fund					
Revenue					
400 - Water Sales	4,845,000.00	4,845,000.00	404,149.39	2,283,004.96	2,561,995.04
401 - Wastewater Sales	800,000.00	800,000.00	77,308.94	345,593.91	454,406.09
405 - Pntly/Disconnects	277,000.00	277,000.00	17,667.96	114,285.84	162,714.16
410 - Installations	1,260,000.00	1,260,000.00	47,880.72	444,830.96	815,169.04
430 - Miscellaneous	79,075.00	79,075.00	29,162.55	62,644.72	16,430.28
700 - Investment / Interest	25,000.00	25,000.00	404.71	3,024.28	21,975.72
Revenue Total:	7,286,075.00	7,286,075.00	576,574.27	3,253,384.67	4,032,690.33
Expense					
500 - Salaries/Benefits	1,835,300.00	1,835,300.00	121,923.19	688,557.84	1,146,742.16
510 - Tax / Insurance	430,000.00	430,000.00	46,080.66	179,086.00	250,914.00
515 - Utilities/Fuel/Oil	417,500.00	417,500.00	24,637.18	165,606.19	251,893.81
520 - Supplies/Expense	1,530,800.00	1,530,800.00	49,427.06	359,128.18	1,171,671.82
525 - Debt Services	856,000.00	856,000.00	27,044.48	312,985.88	543,014.12
530 - Interest	460,000.00	460,000.00	18,416.23	168,265.51	291,734.49
540 - Dues, Fees, permits, and licenses	75,000.00	75,000.00	0.00	0.00	75,000.00
570 - Office and administrative expense	138,500.00	138,500.00	10,171.05	50,486.25	88,013.75
580 - Professional fees	326,000.00	326,000.00	12,863.83	77,978.06	248,021.94
620 - Other operating expenses	155,000.00	155,000.00	10,782.39	51,868.48	103,131.52
640 - Capital expenditues	300,000.00	300,000.00	0.00	0.00	300,000.00
Expense Total:	6,524,100.00	6,524,100.00	321,346.07	2,053,962.39	4,470,137.61
Fund: 100 - General Operating Fund Surplus (Deficit):	761,975.00	761,975.00	255,228.20	1,199,422.28	-437,447.28
Fund: 200 - Grant/Loan Fund					
Revenue					
650 - Grant/Loan Revenue	12,211,000.00	12,211,000.00	0.00	0.00	12,211,000.00
Revenue Total:	12,211,000.00	12,211,000.00	0.00	0.00	12,211,000.00
	12,211,000.00	12,211,000.00	0.00	0.00	12,211,000.00
Expense					
660 - Grant/Loan Expense	11,200,000.00	11,200,000.00	29,355.46	300,640.52	10,899,359.48
Expense Total:	11,200,000.00	11,200,000.00	29,355.46	300,640.52	10,899,359.48
Fund: 200 - Grant/Loan Fund Surplus (Deficit):	1,011,000.00	1,011,000.00	-29,355.46	-300,640.52	1,311,640.52
Fund: 900 - Restricted Reserve Fund					
Revenue					
415 - Miscellaneous	4,500.00	4,500.00	0.00	0.00	4,500.00
Revenue Total:	4,500.00	4,500.00	0.00	0.00	4,500.00
Expense					
520 - Supplies/Expense	410,000.00	410,000.00	0.00	12,239.31	397,760.69
660 - Grant/Loan Expense	1,295,000.00	1,295,000.00	0.00	0.00	1,295,000.00
Expense Total:	1,705,000.00	1,705,000.00	0.00	12,239.31	1,692,760.69
· _				·	
Fund: 900 - Restricted Reserve Fund Surplus (Deficit):	-1,700,500.00	-1,700,500.00	0.00	-12,239.31	-1,688,260.69
Total Surplus (Deficit):	72,475.00	72,475.00	225,872.74	886,542.45	

12/10/2021 1:52:28 PM Page 1 of 2

For Fiscal: FY 2021 - 2022 Period Ending: 11/30/2021

Fund Summary

	Original	Current			Budget
Fund	Total Budget	Total Budget	MTD Activity	YTD Activity	Remaining
100 - General Operating Fund	761,975.00	761,975.00	255,228.20	1,199,422.28	-437,447.28
200 - Grant/Loan Fund	1,011,000.00	1,011,000.00	-29,355.46	-300,640.52	1,311,640.52
900 - Restricted Reserve Fund	-1,700,500.00	-1,700,500.00	0.00	-12,239.31	-1,688,260.69
Total Surplus (Deficit):	72,475.00	72,475.00	225,872.74	886,542.45	

12/10/2021 1:52:28 PM Page 2 of 2



DAMDWCA Customer Service Department Report

2021 October

I. Billing:

1. On *Wednesday, December 1, 2021*, billing was submitted and approved. Statements were mailed out on Friday, December 3, 2021

II. Penalties:

- 1. Penalties for Monday, November 29, 2021, totaled: \$4,427.28
- 2. Penalties will be processed on Monday, December 28, 2021

III. Disconnects:

1. On Thursday, November 23, 2021, we disconnected accounts for non-payment. There were *152* accounts up for disconnection. A total of *130* were disconnected.

Dona Ana: 86

Ft. Selden: 16

Picacho Hills: 18

Fairview: 0

West Mesa: 0

Previously Locked: 3

Paid prior to disconnection: 3 Paid prior too.

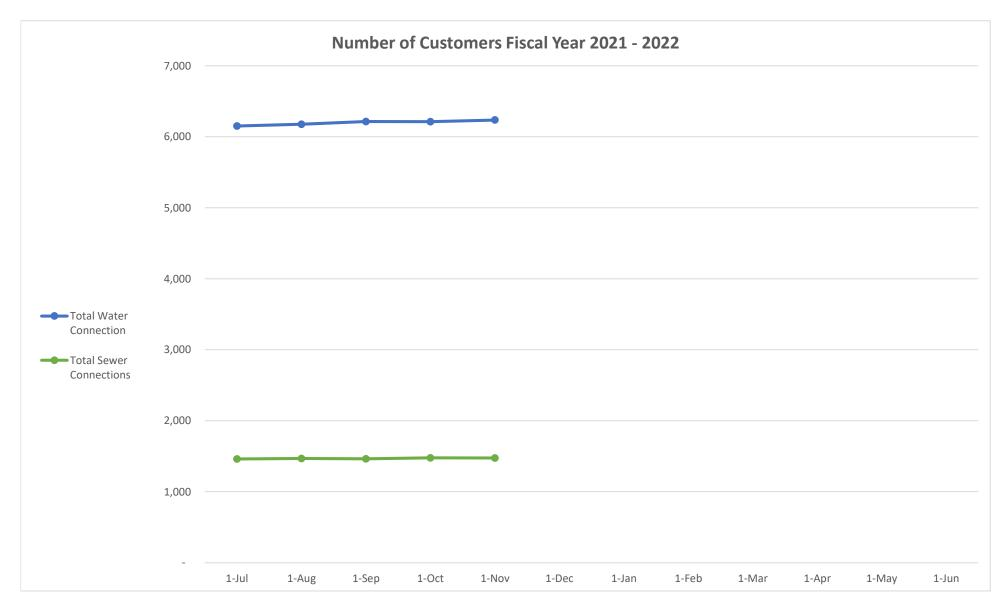
Removed due to issues: 4 issues

Total Reconnections for *November 2021 93*

Disconnections are scheduled for Tuesday, December 21, 2021

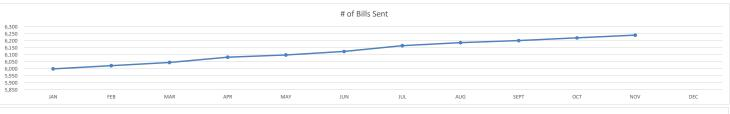
- IV. Membership Certificates: Membership certificates are getting prepared for signatures.
- V. Document Scanning: Scanning is completed daily. Towards the end of the month, we catch up on items we were not able to scan earlier in the month.

		Nun	nber of	Custom	ers Fisc	al Year	2021 - 2	2022				
	31-Jul	31-Aug	30-Sep	31-Oct	30-Nov	31-Dec	31-Jan	28-Feb	31-Mar	30-Apr	31-May	30-Jun
Residential Water	6,036	6,059	6,096	6,094	6,113							
Commerical Water	108	110	112	113	118							
Hydrant Meters	8	8	8	5	6							
Residential Sewer	1,433	1,438	1,434	1,448	1,446							
Commerical Sewer	29	29	29	29	29							
Total Water Connection	6,152	6,177	6,216	6,212	6,237							
Total Sewer Connections	1,462	1,467	1,463	1,477	1,475							



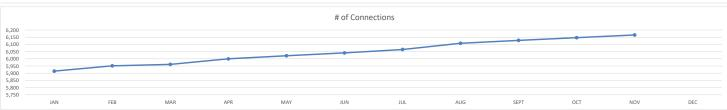
2021 Billing Summary

	JAN	FEB	MAR	APR	MAY	JUN	JUL	AUG	SEPT	OCT	NOV	DEC
# of Bills Sent	5,999	6,022	6,045	6,082	6,098	6,123	6,165	6,186	6,201	6,220	6,240	
\$ Billed for Water	\$ 231,421	\$ 206,612	\$ 237,052	\$ 303,944	\$ 318,352	\$ 432,681	\$ 353,850	\$ 352,357	\$ 341,353	\$ 318,557	\$ 343,136	
\$ Billed for Sewer	\$ 51,094	\$ 53,197	\$ 70,433	\$ 55,672	\$ 55,894	\$ 56,800	\$ 57,334	\$ 63,819	\$ 63,970	\$ 65,085	\$ 64,818	
# of Connections	5,915	5,952	5,962	6,000	6,022	6,041	6,065	6,108	6,128	6,147	6,166	
# of Members	4,739	4,778	4,882	4,898	4,916	4,937	4,954	4,983	4,990	5,011	5,022	







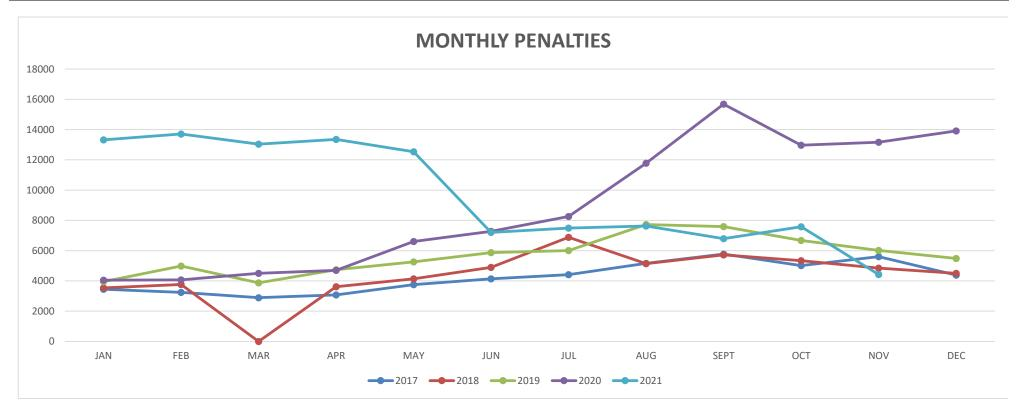




Customer Service Report

Monthly Penalties

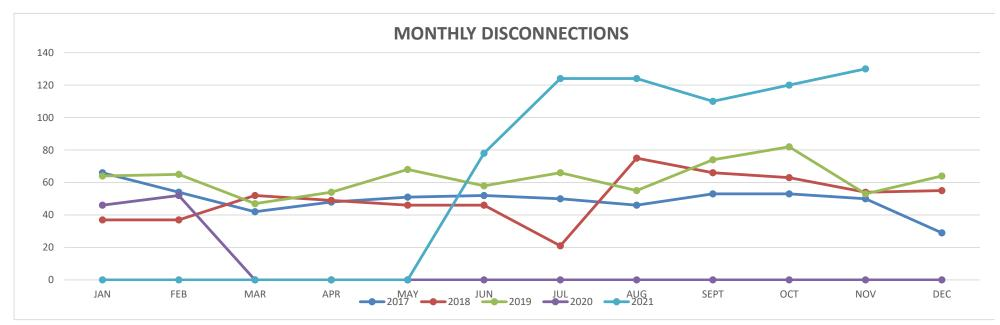
Year		JAN	FEB	MAR	APR	MAY	JUN	JUL	AUG	,	SEPT	OCT	NOV	DEC
2017		\$ 3,444	\$ 3,242	\$ 2,893	\$ 3,074	\$ 3,753	\$ 4,141	\$ 4,409	\$ 5,157	\$	5,775	\$ 5,011	\$ 5,606	\$ 4,387
2018		\$ 3,540	\$ 3,759	\$ -	\$ 3,612	\$ 4,135	\$ 4,894	\$ 6,883	\$ 5,138	\$	5,720	\$ 5,341	\$ 4,846	\$ 4,498
2019	1	\$ 3,951	\$ 4,981	\$ 3,873	\$ 4,741	\$ 5,256	\$ 5,868	\$ 6,005	\$ 7,724	\$	7,589	\$ 6,677	\$ 6,014	\$ 5,480
2020		\$ 4,048	\$ 4,071	\$ 4,503	\$ 4,694	\$ 6,606	\$ 7,277	\$ 8,255	\$ 11,775	\$	15,680	\$ 12,971	\$ 13,161	\$ 13,908
2021		\$ 13,320	\$ 13,709	\$ 13,041	\$ 13,353	\$ 12,532	\$ 7,209	\$ 7,493	\$ 7,629	\$	6,788	\$ 7,576	\$ 4,427	



Customer Service Report

Monthly Disconnections

Year	JAN	FEB	MAR	APR	MAY	JUN	JUL	AUG	SEPT	OCT	NOV	DEC
2017	66	54	42	48	51	52	50	46	53	53	50	29
2018	37	37	52	49	46	46	21	75	66	63	54	55
2019	64	65	47	54	68	58	66	55	74	82	53	64
2020	46	52	0	0	0	0	0	0	0	0	0	0
2021	0	0	0	0	0	78	124	124	110	120	130	



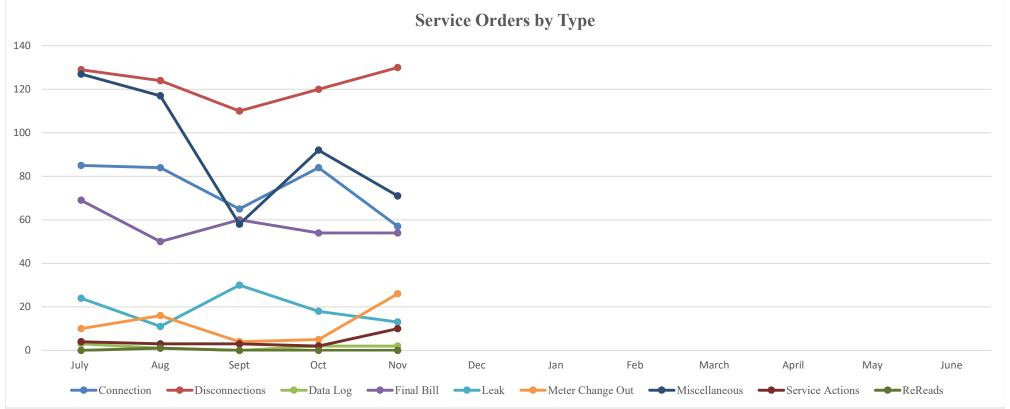
Service Orders by Area

	July	Aug	Sept	Oct	Nov	Dec	Jan	Feb	March	April	May	June
Dona Ana	446	416	296	345	364							
Picacho Hills	64	66	99	108	145							
Radium Springs	43	29	35	26	37							
After Hours	5	3	5	5	1							



Service Orders by Type

	July	Aug	Sept	Oct	Nov	Dec	Jan	Feb	March	April	May	June
Connection	85	84	65	84	57							
Disconnections	129	124	110	120	130							
Data Log	3	1	0	2	2							
Final Bill	69	50	60	54	54							
Leak	24	11	30	18	13							
Meter Change Out	10	16	4	5	26							
Miscellaneous	127	117	58	92	71							
Service Actions	4	3	3	2	10							
ReReads	0	1	0	0	0							
ReInstate	106	110	102	105	93							

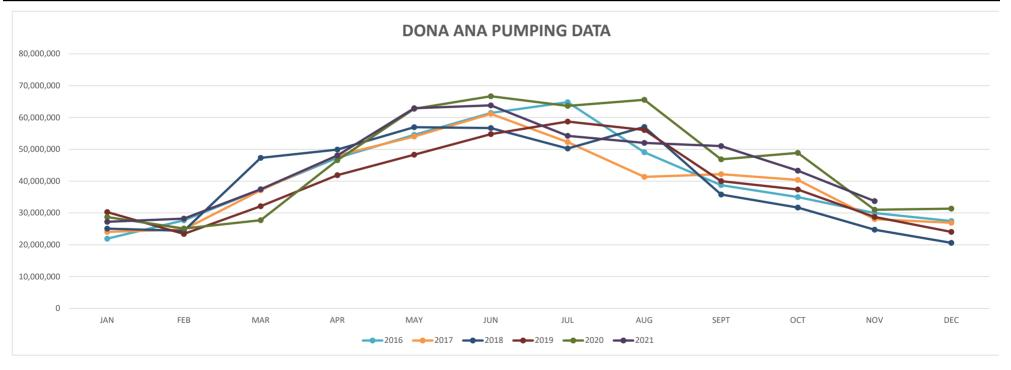


DOÑA ANA WATER SYSTEMS PUMPING DATA

Doña Ana MDWCA Pumping Data 2016-2021

LRG-1905, 1905 S, 1905-S-1, 1905-S-2, 1905-S-3, 1905-S-4

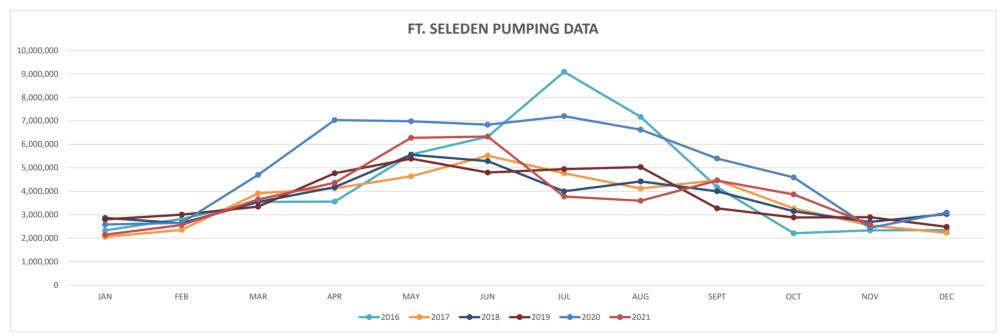
Year	JAN	FEB	MAR	APR	MAY	JUN	JUL	AUG	SEPT	OCT	NOV	DEC	Yrly. Gal. Total	Acre Feet
2016	21,917,333	27,667,934	37,409,118	47,305,711	54,528,331	61,418,100	64,814,800	49,086,700	38,724,900	34,980,100	29,969,000	27,447,400	495,269,427	1,519.926
2017	24,054,300	24,830,300	37,140,400	48,078,400	54,012,800	61,143,900	52,281,400	41,345,300	42,180,100	40,386,000	28,069,500	26,910,400	480,432,800	1,474.394
2018	25,094,900	24,402,000	47,324,100	49,927,700	56,965,200	56,685,900	50,245,500	57,047,500	35,777,500	31,686,700	24,746,700	20,608,400	480,512,100	1,474.637
2019	30,286,500	23,415,500	32,127,600	41,872,700	48,313,100	54,790,800	58,726,800	56,062,200	40,014,100	37,380,900	28,757,600	24,050,600	475,798,400	1,460.172
2020	28,701,000	25,105,500	27,706,100	46,601,200	62,714,300	66,683,800	63,647,500	65,553,100	46,858,000	48,881,200	31,014,900	31,340,900	544,807,500	1,671.953
2021	27,225,200	28,203,300	37,439,100	48,068,000	62,925,600	63,817,900	54,236,800	52,019,300	51,034,600	43,279,200	33,733,400			



DOÑA ANA WATER SYSTEMS PUMPING DATA

Doña Ana MDWCA at Ft. Selden Pumping Data 2016-2021 LRG 80-S-2, 80-S-4, 80-POD6

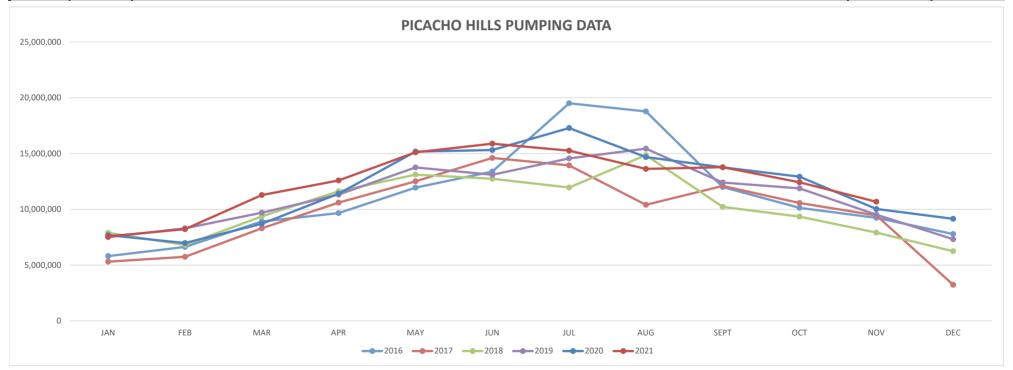
Year	JAN	FEB	MAR	APR	MAY	JUN	JUL	AUG	SEPT	OCT	NOV	DEC	Yrly. Gal. Total	Acre Feet
2016	2,331,220	2,822,148	3,549,071	3,555,730	5,567,131	6,325,250	9,094,146	7,172,737	4,176,932	2,210,441	2,333,818	2,341,439	51,480,063	157.987
2017	2,056,424	2,352,080	3,912,897	4,122,445	4,639,280	5,518,964	4,766,436	4,117,384	4,469,598	3,266,691	2,547,107	2,221,323	43,990,629	135.002
2018	2,865,083	2,637,475	3,543,190	4,173,535	5,554,918	5,287,491	3,998,802	4,420,288	3,997,085	3,149,882	2,692,123	3,026,692	45,346,564	139.163
2019	2,800,926	3,003,441	3,346,677	4,766,159	5,390,883	4,799,506	4,943,586	5,031,365	3,274,354	2,885,530	2,891,316	2,482,700	45,616,443	139.992
2020	2,583,972	2,652,341	4,698,585	7,036,550	6,986,605	6,842,232	7,201,583	6,625,946	5,397,239	4,590,332	2,440,069	3,090,245	60,145,699	184.580
2021	2,148,244	2,560,411	3,653,992	4,362,648	6,276,761	6,334,341	3,773,773	3,592,587	4,454,389	3,865,044	2,588,615			



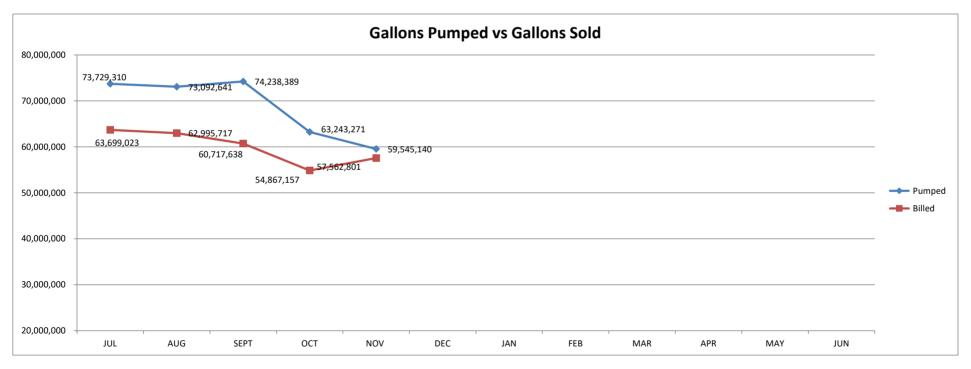
DOÑA ANA WATER SYSTEMS PUMPING DATA

Doña Ana MDWCA at Picacho Hills Pumping Data 2016-2021 LRG-4250, 4250-S, 4250-S-2

Year	JAN	FEB	MAR	APR	MAY	JUN	JUL	AUG	SEPT	OCT	NOV	DEC	Yrly. Gal. Total	Acre Feet
2016	5,803,070	6,625,130	8,903,256	9,656,308	11,938,800	13,382,000	19,500,100	18,774,500	11,995,200	10,128,400	9,237,600	7,779,700	133,724,064	410.384
2017	5,305,200	5,746,900	8,297,200	10,604,000	12,503,600	14,601,900	13,933,700	10,398,200	12,096,300	10,567,300	9,449,300	3,235,600	116,739,200	358.259
2018	7,894,000	6,796,600	9,361,300	11,608,600	13,111,700	12,731,900	11,951,200	14,852,200	10,213,600	9,342,400	7,913,000	6,242,100	122,018,600	374.461
2019	7,499,200	8,299,800	9,693,200	11,314,300	13,749,200	13,092,700	14,558,000	15,434,000	12,396,100	11,870,300	9,522,200	7,319,200	134,748,200	413.527
2020	7,689,200	6,979,200	8,695,700	11,399,900	15,169,300	15,307,500	17,283,000	14,683,400	13,760,300	12,921,200	10,027,600	9,144,800	143,061,100	439.038
2021	7,580,000	8,216,800	11,270,800	12,588,400	15,105,500	15,881,000	15,262,500	13,621,900	13,768,400	12,425,600	10,676,400			



	JUL	AUG	SEPT	OCT	NOV	DEC	JAN	FEB	MAR	APR	MAY	JUN	Yrly. Gal. Total
Pumped	73,729,310	73,092,641	74,238,389	63,243,271	59,545,140								343,848,751
Billed	63,699,023	62,995,717	60,717,638	54,867,157	57,562,801								299,842,336
Flushing/Breaks													-
Unbilled	413,600	566,000	117,520										1,097,120
Water Loss	9,616,687	9,530,924	13,403,231	8,376,114	1,982,339	-	-	-	-	-	-	-	42,909,295
% of Loss	13%	13%	18%	13%	3%	#DIV/0!	12%						
Picacho Hills/V	Vest Mesa												
Pumped	14,364,300	14,123,100	14,959,300	12,909,300	12,858,800								69,214,800
Billed	12,498,552	12,347,304	11,126,789	10,998,356	10,330,276								57,301,277
Flushing/Breaks	240,000	422,000											662,000
Water Loss	1,625,748	1,353,796	3,832,511	1,910,944	2,528,524	-	-	-	-	-	-	-	11,251,523
	11%	10%	26%	15%	20%	#DIV/0!	16%						
Dona Ana/Radiu	m/Fairview												
Pumped	59,365,010	58,969,541	59,279,089	50,333,971	46,686,340	-	-	-	-	-	-	-	274,633,951
Billed	51,200,471	50,648,413	49,590,849	43,868,801	47,232,525	-	-	-	-	-	-	-	242,541,059
Flushing/Breaks	173,600	144,000	117,520										435,120
Water Loss	7,990,939	8,177,128	9,570,720	6,465,170	(546,185)	-	-	-	-	-	-	-	31,657,772
	13%	14%	16%	13%	-1%	#DIV/0!	12%						



Dona Ana MDWCA Well Listing as of 11/30/2021

			Dona Ana S	System			Picacho Hills Syste	em	Ra	adium Springs Sys	stem
Well Name	2A	5	6	7	8	12	16A	15	9	10	11
	LRG-1905S	LRG-1905 S4	LRG-1905 S5	LRG-1905 POD 11	LRG-1905 POD10	LRG-4250S	LRG-4250 S2	LRG-4250 POD7	LRG-80 POD 8	LRG-80 POD 9	LRG-80 POD7
	Active	Active	Active	Inactive	Active	Active	Active	Inactive	Active	Active	Inactive
Location	Ledesma	Taylor	Dona Ana Road	El Camino Real	Elks	Barcelona	Barcelona	Fairway Village	12695	Leasburg State Pa	rk Road
Diameter	12"	10"	12"		12"	16"	12"	12"	3"	3"	8"
Boreline Pipe	No	Yes	No	Well was plugged	No	No	Yes	No	No	No	No
Depth	400'	432'	566	and abandon. New	430'	546'	500'	580'	260'	225'	"
Screen Location	280-320	332-432	384, 414-435, 455	Well information soon	318-430	408-546	**Unknown	380-480	90-260	85-225	40-140 &200-240
Screen Length	120'	100'	142'		112'	138'	**Unknown	100'	170'	140'	100' & 40'
Depth to Pump	320'	230'	200'		380'	246'	350'	**Unknown	205'	205'	210'
Pump Type	Submersible	Submersible	Turbine		Turbine	Submersible	Submersible	Submersible	Submersible	Submersible	Submersible
Pump HP	40 HP	60 HP	100 HP		100 HP	100 HP	100 HP	200 HP	30 HP	25 HP	100 HP
Pump Brand	Franklin Electric	Valflo	Simflo		SE10C - 8 Stage Simflo	Franklin Electric	Simmons SSE7C- 6	Franklin	Grundfos	Grundfos	Hitachi
Pump Date	2/4/2020	4/27/2020	**Unknown		8/10/2016	2019	9/27/2017	**Unknown	1/28/2020	2/26/2020	4/18/2016
Motor HP	40 HP	60 HP	100 HP		100 HP	100 HP	100 HP	200 HP	30 HP	25 HP	100 HP
Motor Brand	Franklin Electric	Franklin Electric	U.S. Electric Motor		U.S. Electric Motor	Franklin Electric	Franklin	Franklin	Franklin	Franklin	Hitachi
Motor Date	2/4/2020	4/27/2020	**Unknown		8/10/2016	2019	9/1/2018	**Unknown	1/28/2020	2/26/2020	4/18/2016
Current GPM	360	250	994		300	450	423	900	255	223	338
GPM Date	2/10/2021	*	2/10/2021		*	2/10/2021	2/10/2021	**Unknown	1/25/2021	2/10/2021	9/10/2021
Current Static	**Unknown	**Unknown	**Unknown		**Unknown	**Unknown	**Unknown	**Unknown	**Unknown	**Unknown	**Unknown
Static Date	**Unknown	**Unknown	**Unknown		**Unknown	**Unknown	**Unknown	**Unknown	**Unknown	**Unknown	**Unknown
Initial GPM	380	400	1000	900	500	460	450	1000	250	250	450
Initial Static	56.6'	37'	10'		150'	117'	136'	63'	23'	25'	17'

	NEW	MEMBEI	RS & I	METERS			
		Novemb	er 202	21			
Name	Address	District	Men Fee	nbership	Water Fee	Wastewater Fee	Total Cost
DISTRICT 1							
Wayne and Colleen Peterson	231 Plymouth Rock Rd	1	\$	75.00			\$75.00
Rayeann Medina	211 Meador	1	\$	75.00			\$75.00
Willie Flores	1451 Del Rio Dr	1	\$	75.00			\$75.00
DISTRICT 2							
Peter T Martin	1455 Tierra Del Sol	2	\$	75.00			\$75.00
Triple J Excavation Inc	1119 Bleimeyer	2	\$	75.00			\$75.00
Steven Burlbaw	1517 Taylor	2	\$	75.00			\$75.00
DISTRICT 3	·						
Laverne Kershaw	1666 Magdalena	3	\$	75.00			\$75.00
James Heskett	137 Roe Deer Ct	3	\$	75.00			\$75.00
Barbara Matlak	4252 Desert Lily	3	\$	75.00			\$75.00
Amanda Maes	4478 Paseo Del Oro	3	\$	75.00			\$75.00
Taylor Tuttle	1652 Magdalena	3	\$	75.00			\$75.00
Jessica Nieto	2853 Borroughs	3	\$	75.00			\$75.00
Lauren Stanbury	2645 Apache Dr	3	\$	75.00			\$75.00
John Jaques	4371 Desert Bloom	3	\$	75.00			\$75.00
Gerardo Martinez	4242 Desert Lily	3	\$	75.00			\$75.00
DISTRICT 4	12 12 2 esere zinj	3	Ψ	72.00			Ψ, ε.σσ
Mary Helen Short	1034 Banegas Rd	4	\$	75.00			\$75.00
Robert Jones	635 Lopez Rd	4	\$	75.00			\$75.00
William Apple	4724 Lost Wrangler Way	4	\$	75.00			\$75.00
DISTRICT 5	manager way		Ψ	72.00			Ψ, ε.σσ
Manuel Nevarez	7080 Canyon Hills Ct	5	\$	75.00			\$75.00
George Harrison	10099 Catalonia	5	\$	75.00			\$75.00
John Crawford	6626 Vista Del Reino	5	\$	75.00			\$75.00
Glen Brown	6635 Butterfield Ridge	5	\$	75.00			\$75.00
Spence, LLC	1208 Titania	5	\$	75.00			\$75.00
Michael Karasick	1675 Stonegate Ln	5	\$	75.00			\$75.00
Daniel Adams	8036 Willow Bloom	5	\$	75.00			\$75.00
Kevin Berumen	6940 Barcelona	5	\$	75.00			\$75.00
James Willoghby	1316 Estancia Real	5	\$	75.00			\$75.00
Ruth Ann Amey	8049 Willow Bloom	5	\$	75.00			\$75.00
Marion Ganfield	7025 Canyon View	5	\$	75.00			\$75.00
Transit Gamera	TOTALS		Ψ	\$2,175.00	\$0.00	\$0.00	\$2,175.00
TOTAL NAMES ON LIST	NEW MEMBERS		EXIST	TING MEM	BERS	NEW M	ETERS
29	29			0		12.00	
		N	ЛЕМВЕ		EM	TOT	
DISTRIC	T 1 TOTALS		3		0	3	
	T 2 TOTALS		3		0	3	
	T 3 TOTALS		9		0	9	
	T 4 TOTALS		3		0	3	
	T 5 TOTALS		11		0	1:	
	OTALS		29		0	2:	
- 10	UTALS		29		U	2:	,



Doña Ana Mutual Domestic Water Consumers Association Mailing Address: P.O. Box 866 • Doña Ana, NM • 88032 Physical Address: 5535 Ledesma Dr. • Las Cruces, NM 88007 (575) 526-3491 Office • (575) 526-9306 Fax

Agenda

The following are the items for consideration at the Regular Annual Meeting of the Doña Ana Mutual Domestic Water Consumers Association Membership on January 26, 2020, convening at 7:00 p.m. at Doña Ana Elementary School located at 5551 Camino Des Flores, Las Cruces NM 88007:

Scheduled Guests: Josh Smith, Watson and Smith, LLC

<u>Call to Meeting to Order</u>

Jim Melton, President

<u>Proof of Notice of Meeting & Proof of Quorum</u>

Jim Melton, President

Approval of Agenda Jim Melton, President

Introductions, Acknowledgements & Procedures

Jim Melton, President

Minutes: Dr. Kurt Anderson, Secretary/Treasurer

Approval of the Minutes of January 30, 2019 Annual Membership Meeting

New Business

Jim Melton, President

None

Reports:

Presidents Report

Financial Report

Operations Report

Litigation Report

Jim Melton, President

Dr. Kurt Anderson, Secretary/Treasurer Jennifer Horton, Executive Director

Josh Smith, Watson and Smith, LLC

<u>Public Input</u>: All discussions under this item must be limited to items <u>NOT</u> listed on the agenda

Public Input will be limited to 3 minutes per person

Adjournment

A copy of this agenda may be requested by phone by calling (575) 526-3491 or in person at 5535 Ledesma Drive, Las Cruces, NM 88007. If you are an individual with a disability who needs a reader, amplifier, qualified sign language interpreter, if summary or other type of accessible format is needed, or any other form of auxiliary aid or service to attend or participate in the hearing or meeting, please contact Margo Lopez at (575) 526-3491 on the Tuesday prior to the meeting or as soon as possible.